

Table of Contents

RATE 11	RESIDENTIAL SERVICE	2
RATE 21	FARM SERVICE – BREAKERED SERVICE (CLOSED)	
RATE 22	FARM SERVICE – DEMAND METERED	
RATE 23	GRAIN DRYING SERVICE (CLOSED)	<i>.</i>
RATE 26	IRRIGATION SERVICE	
RATE 31	STREET LIGHTING SERVICE - INVESTMENT OPTION	10
RATE 33	STREET LIGHTING SERVICE - NO INVESTMENT OPTION (CLOSED)	12
RATE 38	YARD LIGHTING SERVICE	14
RATE 41	SMALL GENERAL SERVICE	
RATE 44	OIL & GAS (CAPACITY) SERVICE (CLOSED)	17
RATE 45	OIL & GAS SERVICE	
RATE 61	GENERAL SERVICE	21
RATE 62	ELECTRIC VEHICLE FAST CHARGING SERVICE	23
RATE 63	LARGE GENERAL SERVICE	24
RATE 65	TRANSMISSION CONNECTED SERVICE	26
RATE 66	OPPORTUNITY TRANSMISSION	
OPTION A	PRIMARY SERVICE OPTION	28
OPTION C	IDLE SERVICE OPTION	29
OPTION D	FLAT RATE OPTION	31
OPTION I	INTERVAL METERING OPTION	32
OPTION M	DISTRIBUTION GENERATION CREDIT/CHARGE	33
RIDER E	CUSTOMER SPECIFIC FACILITIES	35
RIDER A-1	THE THE TEST TEST TEST TEST TEST TEST TE	
MUNICIPA	L FRANCHISE FEE RIDERS	39
BASE TRA	NSMISSION ADJUSTMENT RIDER	42
QUARTER	LY TRANSMISSION ADJUSTMENT RIDER	43
BALANCIN	NG POOL ALLOCATION RIDER	44
REA WIRE	OWNER-INTEGRATED SYSTEM CHARGES	45
BASE TRA	NSMISSION ADJUSTMENT RIDER FOR REAS	46
QUARTER	LY TRANSMISSION ADJUSTMENT RIDER FOR REAS	47
	NG POOL ALLOCATION RIDER FOR REAS	



RATE 11 RESIDENTIAL SERVICE

Availability: Rate 11 is available to Points of Service serving separate units used for residential purposes. This rate is also available for existing multi-residential units that are currently served through one meter where a Service and Facilities Charge is billed to each separate unit.

Rate 11:

Transmission Charges			
Component	Billing Unit	Rate	
Variable Charge	kWh	\$0.043630 /kWh	

Distribution Charges			
Component	Billing Unit	Rate	
System Usage Charge	kWh	\$0.029304 /kWh	
Facilities and Service Charge (for each unit)	Daily	\$0.905502 /day	

Minimum Charges:

• The Distribution Minimum Charge is the Facilities and Service Charge.

Terms and Conditions:

- The Terms and Conditions of Electric Distribution Service form part of this Rate Schedule and apply to all Electricity Services supplied under this Tariff.
- All Points of Service must comply with FortisAlberta service and metering standards that can be found in the Service and Metering Guide available at www.fortisalberta.com.
- Each new Point of Service or residential unit must be metered separately.

Exclusions:

- Common use areas such as hallway, lobby, laundry rooms and lighting in an incorporated multi residential building, may be metered and billed on the applicable general rate.
- A garage that is separately metered from the household is to be billed on the applicable general service rate.

- Rider A-1 Municipal Assessment Rider
- Municipal Franchise Fee Riders
- Base Transmission Adjustment Rider
- Quarterly Transmission Adjustment Rider
- Balancing Pool Allocation Rider



RATE 21 FARM SERVICE – BREAKERED SERVICE (CLOSED)

Availability: Rate 21 is applicable to existing Points of Service that were previously billed under Rate 21 Farm Service as a breakered service.

Rate 21:

Transmission Charges		
Component	Billing Unit	Rate
Variable Charge	kWh	\$0.046060/ kWh

Distribution Charges			
Component	Billing Unit	Rate	
System Usage Charge	kWh	\$0.028646 /kWh	
Local Facilities Charge	Based on kVA breaker size	\$0.325275 /kVA-day	
Service Charge	Daily	\$1.118750 /day	

Minimum Charges:

• The Distribution Minimum Charge is the Local Facilities Charge based on a 5 kVA breaker size plus the Service Charge.

Terms and Conditions:

- The Customer Terms and Conditions of Electric Distribution Service form part of this Rate Schedule and apply to all Electricity Services supplied under this Tariff.
- All Points of Service must comply with FortisAlberta service and metering standards that can be found in the Service and Metering Guide available at www.fortisalberta.com.

- Option C Idle Service Option
- Municipal Franchise Fee Riders
- Base Transmission Adjustment Rider
- Quarterly Transmission Adjustment Rider
- Balancing Pool Allocation Rider



RATE 22 FARM SERVICE – DEMAND METERED

Availability: Rate 22 is applicable to Points of Service that are located on Rural Lands which includes a residence and on which agricultural activities are conducted.

Rate 22:

Transmission Charges		
Component	Billing Unit	Rate
Variable Charge	kWh	\$0.046060 /kWh

Distribution Charges			
Component	Billing Unit	Rate	
System Usage Charge	Peak Metered Demand (kVA)	\$0.252257 /kVA-day	
Local Facilities Charge	kVA of Capacity	\$0.325275 /kVA-day	
Service Charge	Daily	\$1.118750 /day	

The Peak Metered Demand (kVA) is the highest metered kVA demand in the billing period.

The kVA of Capacity is the greater of:

- i. the highest metered kVA demand in the billing period;
- ii. 85% of the highest metered kVA demand in the past 12 month period including and ending with the billing period;
- iii. the Contract Minimum Demand as specified by the Terms and Conditions; or
- iv. the Rate Minimum of 10 kVA.

Minimum Charges:

• The Distribution Minimum Charge is the Local Facilities Charge plus the Service Charge.

Terms and Conditions:

- The Customer Terms and Conditions of Electric Distribution Service form part of this Rate Schedule and apply to all Electricity Services supplied under this Tariff.
- All Points of Service must comply with FortisAlberta service and metering standards that can be found in the Service and Metering Guide available at www.fortisalberta.com.



Rates, Options, and Riders Schedules Approved in AUC Decision 27671-D01-2022 Effective Date January 1, 2023 Page 5 of 50

- Option C Idle Service Option
- Municipal Franchise Fee Riders
- Base Transmission Adjustment Rider
- Quarterly Transmission Adjustment Rider
- Balancing Pool Allocation Rider



RATE 23 GRAIN DRYING SERVICE (CLOSED)

Availability: Rate 23 is applicable to Points of Service that have, in addition to the farm service, varying load levels throughout the year due to the use of grain drying equipment for part of the year.

Rate 23 is not available for any new installations.

Rate 23: Breakered Service

Transmission Charges		
Component	Billing Unit	Rate
Variable Charge	kWh	\$0.046060 /kWh

Distribution Charges			
Component	Billing Unit	Rate	
System Usage Charge	kWh	\$0.028646 /kWh	
Local Facilities Charge	Based on kVA breaker size	\$0.325275 /kVA-day	
Service Charge	Daily	\$1.118750 /day	

Minimum Charges:

• The Distribution Minimum Charge is the Local Facilities Charge (5 kVA breaker size minimum) plus the Service Charge.

Rate 23: Demand Metered

	Transmission Charges	
Component	Billing Unit	Rate
Variable Charge	kWh	\$0.046060 /kWh

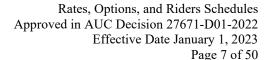
Distribution Charges			
Component	Billing Unit	Rate	
System Usage Charge	Peak Metered Demand (kVA)	\$0.252257 /kVA-day	
Local Facilities Charge	kVA of Capacity	\$0.325275 /kVA-day	
Service Charge	Daily	\$1.118750 /day	

The Peak Metered Demand (kVA) is the highest metered kVA demand in the billing period.

The kVA of Capacity is the greater of:

- v. the highest metered kVA demand in the billing period;
- vi. 85% of the highest metered kVA demand in the past 12 month period including and ending with the billing period;
- vii. the Contract Minimum Demand as specified by the Terms and Conditions; or
- viii. the Rate Minimum of 10 kVA.





Minimum Charges:

• The Distribution Minimum Charge is the Local Facilities Charge plus the Service Charge.

Terms and Conditions:

- The Customer Terms and Conditions of Electric Distribution Service form part of this Rate Schedule and apply to all Electricity Services supplied under this Tariff.
- All Points of Service must comply with FortisAlberta service and metering standards that can be found in the Service and Metering Guide available at www.fortisalberta.com.

- Option C Idle Service Option
- Municipal Franchise Fee Riders
- Base Transmission Adjustment Rider
- Quarterly Transmission Adjustment Rider
- Balancing Pool Allocation Rider



RATE 26 IRRIGATION SERVICE

Availability: Rate 26 is available for Points of Service for the primary purpose of irrigation for the period from April 1 to October 31.

Rate 26:

Transmission Charges			
Component	Billing Unit	Rate	
Variable Charge	kWh	\$0.068212 /kWh	

Distribution Charges					
Component Billing Unit kW Rate kVA Rate					
System & Facilities Charge	kW [or kVA] of Capacity	\$0.250026 /kW-day	\$0.2250234 /kVA-day		
Service Charge	rvice Charge Daily \$0.058757 /day				

The System & Facilities Charge is the greater of:

(a) the kW of Capacity charge;

Where the kW of Capacity charge = kW Rate * number of days * kW of Capacity, based on the greater of:

- i. the highest metered kW demand in the billing period;
- ii. the Contract Minimum Demand as specified by the Terms and Conditions;
- iii. the sum of the motor nameplate horsepower ratings of all installed motors (1 horsepower equals 0.746 kW) * 85%;
- iv. kW of Minimum Installation / 0.95 * 85%; or
- v. the Rate Minimum of 3 kW.

OR

(b) the kVA of Capacity charge;

Where the kVA of Capacity charge = kVA Rate * number of days * kVA of Capacity, based on the highest metered kVA demand in the billing period.

Minimum Charges:

• The Distribution Minimum Charge is the System & Facilities Charge plus the Service Charge.

Terms and Conditions:

• The Customer Terms and Conditions of Electric Distribution Service form part of this Rate Schedule and apply to all Electricity Services supplied under this Tariff.



Rates, Options, and Riders Schedules Approved in AUC Decision 27671-D01-2022 Effective Date January 1, 2023 Page 9 of 50

• All Points of Service must comply with FortisAlberta service and metering standards that can be found in the Service and Metering Guide available at www.fortisalberta.com.

Application:

• Distribution Charges are only applicable from April 1 to October 31, whereas Transmission Charges are applicable in any month where there is kWh consumption.

- Option C Idle Service Option
- Option I Interval Metering Option
- Municipal Franchise Fee Riders
- Base Transmission Adjustment Rider
- Quarterly Transmission Adjustment Rider
- Balancing Pool Allocation Rider



RATE 31 STREET LIGHTING SERVICE – INVESTMENT OPTION

Availability: Rate 31 is available for street lighting fixtures attached to FortisAlberta's distribution system for which investment has been applied pursuant to the Terms and Conditions, provided that such street lighting fixtures are owned and maintained by FortisAlberta.

Rate 31:

Transmission Charges			
Component Billing Unit Rate			
System Usage Charge	Wattage	\$0.000450 /Watt-day	

Distribution Charges			
Component	Component Billing Rate		
Unit			
Fixture Charge	Fixture	\$0.857625 /Fixture/day * [Lighting Multiplier, if other than 1.0]	

Minimum Charges:

• The Distribution Minimum Charge is the Fixture Charge.

Terms and Conditions:

- The Customer Terms and Conditions of Electric Distribution Service form part of this Rate Schedule and apply to all Electricity Services supplied under this Tariff.
- All Points of Service must comply with FortisAlberta service and metering standards that can be found in the Service and Metering Guide available at www.fortisalberta.com.
- Non-standard streetlight facilities such as fixtures and poles, are subject to a separate agreement with additional Terms and Conditions between FortisAlberta and the Customer.

Application:

- The Lighting Multiplier, if other than 1.0, must be approved by the Commission.
- System Usage (wattage) Charges do not apply during periods of temporary deenergization or if the Energy is supplied to the Customer through a separately metered service.
- If the Load requirements change over time, or if loads that are not lighting loads are serviced from the lighting service, FortisAlberta may, in its discretion acting reasonably, meter the lighting service on the appropriate rate at the Customer's cost.
- Decorative lighting is available to Municipalities for festive purposes during the months
 of December through February provided that FortisAlberta reserves the right to impose
 conditions to availability that are necessary or reasonable as determined by
 FortisAlberta.



Rates, Options, and Riders Schedules Approved in AUC Decision 27671-D01-2022 Effective Date January 1, 2023 Page 11 of 50

Maintenance:

• Standard maintenance for Rate 31 includes: lamps, photo-eye controls and lamp cleaning, glassware, reflectors and ballasts (fixture replacement), painting of poles, vandalism, vehicle impacts, cable faults and scheduled inspection.

- Option C Idle Service Option
- Rider A-1 Municipal Assessment Rider
- Municipal Franchise Fee Riders
- Base Transmission Adjustment Rider
- Quarterly Transmission Adjustment Rider
- Balancing Pool Allocation Rider



RATE 33 STREET LIGHTING SERVICE – NO INVESTMENT OPTION (CLOSED)

Availability: Rate 33 is only available for street lighting fixtures attached to FortisAlberta's distribution system on Customer owned facilities if set out in an existing agreement between the Customer and FortisAlberta.

Rate 33:

Transmission Charges			
Component Billing Unit Rate			
System Usage Charge	Wattage	\$0.000450/ Watt-day	

Distribution Charges			
Component	Component Billing Rate		
	Unit		
Fixture Charge	Fixture	\$0.306923 /Fixture/day * [Lighting Multiplier, if other than 1.0]	

Minimum Charges:

• The Distribution Minimum Charge is the Fixture Charge.

Terms and Conditions:

- The Customer Terms and Conditions of Electric Distribution Service form part of this Rate Schedule and apply to all Electricity Services supplied under this Tariff.
- All Points of Service must comply with FortisAlberta service and metering standards that can be found in the Service and Metering Guide available at www.fortisalberta.com.
- Non-standard streetlight facilities such as fixtures and poles, are subject to a separate agreement with additional Terms and Conditions between FortisAlberta and the Customer.

Application:

- The Lighting Multiplier, if other than 1.0, must be approved by the Commission.
- System Usage (wattage) Charges do not apply during periods of temporary deenergization or if the Energy is supplied to the Customer through a separately metered service.
- If the Load requirements change over time, or if loads that are not lighting loads are serviced from the lighting service, FortisAlberta may, in its discretion acting reasonably, meter the lighting service on the appropriate rate at the Customer's cost.
- Decorative lighting is available to Municipalities for festive purposes during the months of December through February provided that FortisAlberta reserves the right to impose conditions to availability that are necessary or reasonable as determined by FortisAlberta.

Maintenance:

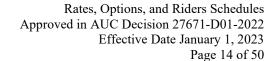


Rates, Options, and Riders Schedules Approved in AUC Decision 27671-D01-2022 Effective Date January 1, 2023 Page 13 of 50

- Rate 33 charges cover standard routine maintenance, including without limitation, replacement of failed lamps, photo eye control, lamp cleaning and scheduled system inspections.
- The Customer will be responsible for all maintenance costs incurred by FortisAlberta for changes beyond the secondary terminals of the power supply transformer including, but not limited to, replacement of the system or components following loss by any cause such as vehicle impact, vandalism or age.

- Option C Idle Service Option
- Rider A-1 Municipal Assessment Rider
- Municipal Franchise Fee Riders

- Base Transmission Adjustment Rider
- Quarterly Transmission Adjustment Rider
- Balancing Pool Allocation Rider





RATE 38 YARD LIGHTING SERVICE

Availability: Rate 38 is available for yard lighting fixtures and where investment has been applied pursuant to the Customer Terms and Conditions, provided that such fixtures are owned and maintained by FortisAlberta.

Rate 38:

Transmission Charges				
Component Billing Unit Rate				
System Usage Charge	Wattage	\$0.000450/ Watt-day		

Distribution Charges			
Component Billing Unit Rate			
Fixture Charge	Fixture	\$0.538343 /Fixture/day	

Minimum Charges:

• The Distribution Minimum Charge is the Fixture Charge.

Terms and Conditions:

- The Customer Terms and Conditions of Electric Distribution Service form part of this Rate Schedule and apply to all Electricity Services supplied under this Tariff.
- All Points of Service must comply with FortisAlberta metering standards that can be found in the Service and Metering Guide available at www.fortisalberta.com.

Maintenance:

• Standard maintenance for Rate 38 includes: lamps, photo-eye controls and lamp cleaning, glassware, reflectors and ballasts (fixture replacement), painting of poles, vandalism, vehicle impacts, cable faults and scheduled inspection.

- Option C Idle Service Option
- Municipal Franchise Fee Riders
- Base Transmission Adjustment Rider
- Quarterly Transmission Adjustment Rider
- Balancing Pool Allocation Rider



RATE 41 SMALL GENERAL SERVICE

Availability: Rate 41 is available to Points of Service with an Expected Peak Capacity less than 75 kW, which do not qualify for other end-use based rates such as residential, farm, irrigation or oil & gas service.

Rate 41:

Transmission Charges				
Component Billing Unit kW Rate kVA Rate				
System Usage Charge ¹	Peak Metered Demand (in kW or kVA)	\$0.168470/ kW-day	\$0.1516230 /kVA- day	
Capacity Charge ²	kW [or kVA] of Capacity	\$0.119662 /kW-day	\$0.1076958 /kVA- day	
Variable Charge	kWh	\$0.007466 /kWh		

Distribution Charges			
Component	Billing Unit	kW Rate	kVA Rate
System Usage Charge ¹	Peak Metered Demand (in kW or kVA)	\$0.138236/ kW-day	\$0.1244124 /kVA- day
Local Facilities Charge ²	kW [or kVA] of Capacity	\$0.250301 /kW-day	\$0.2252709 /kVA- day
Service Charge	Daily	\$0.97752	27 /day

¹The System Usage Charge is the greater of the Peak Metered kW Demand charge or the Peak Metered kVA Demand charge.

- The Peak Metered Demand (in kVA or kW) is the highest metered kVA or kW demand in the billing period.
- ² The Transmission Capacity Charge and the Distribution Local Facilities Charge are the greater of:
 - (a) the kW of Capacity charge;

Where the kW of Capacity charge = kW Rate * number of days * kW of Capacity, based on the greater of:

- i. the highest metered kW demand in the billing period;
- ii. 85% of the highest metered kW demand in the past 12 month period including and ending with the billing period, less 50 kW;



Rates, Options, and Riders Schedules Approved in AUC Decision 27671-D01-2022 Effective Date January 1, 2023 Page 16 of 50

- iii. the Contract Minimum Demand as specified by the Terms and Conditions; or
- iv. the Rate Minimum of 3 kW.

OR

(b) the kVA of Capacity charge;

Where the kVA of Capacity charge = kVA Rate * number of days * kVA of Capacity, based on the greater of:

- i. the highest metered kVA demand in the billing period; or
- ii. 85% of the highest metered kVA demand in the past 12 month period including and ending with the billing period, less 55.55 kVA.

Minimum Charges:

- The Transmission Minimum Charge is the Capacity Charge; and
- The Distribution Minimum Charge is the Local Facilities Charge plus the Service Charge.

Terms and Conditions:

- The Customer Terms and Conditions of Electric Distribution Service form part of this Rate Schedule and apply to all Electricity Services supplied under this Tariff.
- All Points of Service must comply with FortisAlberta service and metering standards that can be found in the Service and Metering Guide available at www.fortisalberta.com.

- Option C Idle Service Option
- Option D Flat Rate Option
- Rider A-1 Municipal Assessment Rider
- Municipal Franchise Fee Riders
- Base Transmission Adjustment Rider
- Quarterly Transmission Adjustment Rider
- Balancing Pool Allocation Rider



RATE 44 OIL & GAS (CAPACITY) SERVICE (CLOSED)

Availability: Rate 44 is available to Points of Service that serve oil and natural gas field services including pumping and related operations such as rectifiers, cathodic protection and radio transmitters and to water pumping services, provided that the Expected Peak Capacity is less than 75 kW.

This rate is not available for new installations.

Rate 44:

Transmission Charges				
Component Billing Unit kW Rate kVA Rate				
System & Capacity	kW [or kVA] of	\$0.357454 /kW-day	\$0.3217086 /kVA-	
Charge ¹	Capacity	\$0.5574547KW day	day	
Variable Charge kWh \$0.007563 /kWh			/kWh	

Distribution Charges					
Component Billing Unit kW Rate kVA Rate					
System & Facilities Charge ¹	kW [or kVA] of Capacity	\$0.877486 /kW-day	\$0.7897374 /kVA- day		
Service Charge	Daily	\$0.623215 /day			

For Points of Service that that are unmetered, the kW of Capacity Charge is based on the sum of all connected motors and equipment (1 horsepower equals 0.746 kW).

For Points of Service that are demand metered:

(a) the kW of Capacity charge;

Where the kW of Capacity charge = kW Rate * number of days * kW of Capacity, based on the greater of:

- i. the highest metered kW demand in the billing period;
- ii. 85% of the highest metered kW demand in the past 12 month period including and ending with the billing period;
- iii. the Contract Minimum Demand as specified by the Terms and Conditions; or
- iv. the Rate Minimum of 3 kW.

¹ The Transmission System & Capacity Charge and the Distribution System & Facilities Charge are the greater of:



Rates, Options, and Riders Schedules Approved in AUC Decision 27671-D01-2022 Effective Date January 1, 2023 Page 18 of 50

OR

(b) the kVA of Capacity charge;

Where the kVA of Capacity charge = kVA Rate * number of days * kVA of Capacity, based on the greater of:

- i. the highest metered kVA demand in the billing period; or
- ii. 85% of the highest metered kVA demand in the past 12 month period including and ending with the billing period.

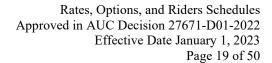
Minimum Charges:

- The Transmission Minimum Charge is the System & Capacity Charge; and
- The Distribution Minimum Charge is the System & Facilities Charge plus the Service Charge.

Terms and Conditions:

- The Customer Terms and Conditions of Electric Distribution Service form part of this Rate Schedule and apply to all Electricity Services supplied under this Tariff.
- All Points of Service must comply with FortisAlberta service and metering standards that can be found in the Service and Metering Guide available at www.fortisalberta.com.

- Option C Idle Service Option
- Option D Flat Rate Option
- Rider A-1 Municipal Assessment Rider
- Municipal Franchise Fee Riders
- Base Transmission Adjustment Rider
- Quarterly Transmission Adjustment Rider
- Balancing Pool Allocation Rider





RATE 45 OIL & GAS SERVICE

Availability: Rate 45 is available to Points of Service:

for oil and natural gas field services including pumping and related operations such as rectifiers, cathodic protection and radio transmitters and to water pumping services, provided that the Expected Peak Capacity is less than 75 kW.

Rate 45:

Transmission Charges					
Component Billing Unit kW Rate kVA Rate					
System & Capacity	kW [or kVA] of Capacity	\$0.357454 /kW-	\$0.3217086 /kVA-		
Charge ¹	1 1 1 1	day	day		
Variable Charge kWh \$0.007563 /kWh			b3/kWh		

Distribution Charges					
Component Billing Unit kW Rate kVA Rate					
System & Facilities Charge ¹	kW [or kVA] of Capacity	\$0.877486 /kW- day	\$0.7897374 /kVA- day		
Service Charge	ce Charge Daily \$0.623215 /day		15 /day		

For Points of Service that are either unmetered or energy metered only, the kW of Capacity Charge is based on the sum of all connected motors and equipment (1 horsepower equals 0.746 kW).

For Points of Service that are demand metered:

(a) the kW of Capacity charge;

Where the kW of Capacity charge = kW Rate * number of days * kW of Capacity, based on the greater of:

- i. the highest metered kW demand in the billing period;
- ii. 85% of the highest metered kW demand in the past 12 month period including and ending with the billing period;
- iii. the Contract Minimum Demand as specified by the Terms and Conditions; or
- iv. the Rate Minimum of 3 kW.

OR

(b) the kVA of Capacity charge;

¹ The Transmission System & Capacity Charge and the Distribution System & Facilities Charge are the greater of:



Rates, Options, and Riders Schedules Approved in AUC Decision 27671-D01-2022 Effective Date January 1, 2023 Page 20 of 50

Where the kVA of Capacity charge = kVA Rate * number of days * kVA of Capacity, based on the greater of:

- i. the highest metered kVA demand in the billing period; or
- ii. 85% of the highest metered kVA demand in the past 12 month period including and ending with the billing period.

Minimum Charges:

- The Transmission Minimum Charge is the System & Capacity Charge; and
- The Distribution Minimum Charge is the System & Facilities Charge plus the Service Charge.

Terms and Conditions:

- The Customer Terms and Conditions of Electric Distribution Service form part of this Rate Schedule and apply to all Electricity Services supplied under this Tariff.
- All Points of Service must comply with FortisAlberta service and metering standards that can be found in the Service and Metering Guide available at www.fortisalberta.com.

- Option C Idle Service Option
- Option D Flat Rate Option
- Rider A-1 Municipal Assessment Rider
- Municipal Franchise Fee Riders
- Base Transmission Adjustment Rider
- Quarterly Transmission Adjustment Rider
- Balancing Pool Allocation Rider



RATE 61 GENERAL SERVICE

Availability: Rate 61 is available to Points of Service that do not qualify for other end-use specific rates such as residential, farm or irrigation service, with an Expected Peak Capacity of 2,000 kW or less.

Rate 61:

Transmission Charges			
Component Billing Unit kW Rate kVA			
System Usage Charge ¹	Peak Metered Demand (in kW or kVA)	\$0.281104 /kW-day	\$0.2529936 /kVA- day
Capacity Charge ²	kW [or kVA] of Capacity	\$0.142876 /kW-day \$0.1285884 day	
Variable Charge	kWh	\$0.007640 /kWh	

Distribution Charges				
Component	kVA Rate			
System Usage Charge ¹	Peak Metered Demand (in kW or kVA)	\$0.094109 /kW-day	\$0.0846981 /kVA- day	
Local Facilities Charge ²	Facilities Charge ² kW [or kVA] of Capacity \$0.099929 /kW-day \$0.09		\$0.0899361 /kVA- day	
Service Charge	Daily	\$1.208901 /day		

¹ The System Usage Charge is the greater of the Peak Metered kW Demand charge or the Peak Metered kVA Demand charge.

(a) the kW of Capacity charge;

Where the kW of Capacity charge = kW Rate * number of days * kW of Capacity, based on the greater of:

- i. the highest metered kW demand in the billing period;
- ii. 85% of the highest metered kW demand in the past 12 month period including and ending with the billing period;
- iii. the Contract Minimum Demand as specified by the Terms and Conditions; or
- iv. the Rate Minimum of 50 kW.

[•] The Peak Metered Demand (in kVA or kW) is the highest metered kVA or kW demand in the billing period.

² The Transmission Capacity Charge and the Distribution Local Facilities Charge are the greater of:



Rates, Options, and Riders Schedules Approved in AUC Decision 27671-D01-2022 Effective Date January 1, 2023 Page 22 of 50

OR

(b) the kVA of Capacity charge;

Where the kVA of Capacity charge = kVA Rate * number of days * kVA of Capacity, based on the greater of:

- i. the highest metered kVA demand in the billing period; or
- ii. 85% of the highest metered kVA demand in the past 12 month period including and ending with the billing period.

Minimum Charges:

- The Transmission Minimum Charge is the Capacity Charge; and
- The Distribution Minimum Charge is the Local Facilities Charge plus the Service Charge.

Terms and Conditions:

- The Customer Terms and Conditions of Electric Distribution Service form part of this Rate Schedule and apply to all Electricity Services supplied under this Tariff.
- All Points of Service must comply with FortisAlberta metering standards that can be found in the Service and Metering Guide available at www.fortisalberta.com.

- Option A Primary Service Option
- Option C Idle Service Option
- Option I Interval Metering Option
- Rider A-1 Municipal Assessment Rider
- Municipal Franchise Fee Riders
- Base Transmission Adjustment Rider
- Quarterly Transmission Adjustment Rider
- Balancing Pool Allocation Rider



RATE 62 ELECTRIC VEHICLE FAST CHARGING SERVICE

Availability: Rate 62 is available to eligible Points of Service as determined in FortisAlberta's sole discretion, with an Expected Peak Capacity of 500 kW or less.

Rate 62:

Transmission Charges			
Component Billing Unit Rate			
Variable Charge	kWh	\$0.421426 /kWh	

Distribution Charges				
Component Billing Unit Rate				
System & Local Facilities Charge	kWh	\$0.168853 /kWh		
Service Charge	Daily	\$1.208901 /day		

Minimum Charges:

• The Distribution Minimum Charge is the Service Charge.

Terms and Conditions:

- The Customer Terms and Conditions of Electric Distribution Service form part of this Rate Schedule and apply to all Electricity Services supplied under this Tariff.
- All Points of Service must comply with FortisAlberta metering standards that can be found in the Service and Metering Guide available at www.fortisalberta.com.

- Option A Primary Service Option
- Option C Idle Service Option
- Option I Interval Metering Option
- Rider A-1 Municipal Assessment Rider
- Municipal Franchise Fee Riders
- Base Transmission Adjustment Rider
- Quarterly Transmission Adjustment Rider
- Balancing Pool Allocation Rider



RATE 63 LARGE GENERAL SERVICE

Availability: Rate 63 is available to Points of Service that do not qualify for other specific end- use rates such as residential, farm or irrigation service, with an Expected Peak Capacity greater than 2,000 kW.

Rate 63:

Transmission Charges			
Component Billing Unit kW Rate kVA Rat			
Secretary Hanna Charan	Peak Metered Demand	\$0.218290 /kW-	\$0.1964610 /kVA-
System Usage Charge ¹	(in kW or kVA)	day	day
Canacity Change 2	1-W/ [au 1-V/A] af Canacity	\$0.149695 /kW- \$0.1347255	
Capacity Charge ²	kW [or kVA] of Capacity	day	day
Variable Charge	kWh	\$0.007416 /kWh	

Distribution Charges				
Component	kVA Rate			
System Usage Charge	Contract km	\$23.755659 /km-day		
Least Facilities Chause 2	1-W/[1-V/A] - C:	\$0.013310 /kW-	\$0.0119790 /kVA-	
Local Facilities Charge ²	kW [or kVA] of Capacity	day	day	
Service Charge Daily		\$14.034	1533 /day	

¹ The Transmission System Usage Charge is the greater of the Peak Metered kW charge or the Peak Metered kVA charge.

- The Peak Metered Demand (in kVA or kW) is the highest metered kVA or kW demand in the billing period.
- ² The Transmission Capacity Charge and the Distribution Local Facilities Charge are the greater of:
 - (a) the kW of Capacity charge;

Where the kW of Capacity charge = kW Rate * number of days * kW of Capacity, based on the greater of:

- i. the highest metered kW demand in the billing period;
- ii. 90% of the highest metered kW demand in the past 12 month period including and ending with the billing period;
- iii. 135% of the Contract Minimum Demand as specified by the Terms and Conditions; or
- iv. the Rate Minimum of 2,000 kW.



Rates, Options, and Riders Schedules Approved in AUC Decision 27671-D01-2022 Effective Date January 1, 2023 Page 25 of 50

(b) the kVA of Capacity charge;

Where the kVA of Capacity charge = kVA Rate * number of days * kVA of Capacity, based on the greater of:

- the highest metered kVA demand in the billing period; or
- ii. 90% of the highest metered kVA demand in the past 12 month period including and ending with the billing period.

Minimum Charges:

- The Transmission Minimum Charge is the Capacity Charge; and
- The Distribution Minimum Charge is the System Usage Charge, the Local Facilities Charge plus the Service Charge.

Terms and Conditions:

- The Customer Terms and Conditions of Electric Distribution Service form part of this Rate Schedule and apply to all Electricity Services supplied under this Tariff.
- All Points of Service must comply with FortisAlberta metering standards that can be found in the Service and Metering Guide available at www.fortisalberta.com.

- Option A Primary Service Option
- Option C Idle Service Option
- Rider A-1 Municipal Assessment Rider Balancing Pool Allocation Rider
- Municipal Franchise Fee Riders
- Base Transmission Adjustment Rider
- Quarterly Transmission Adjustment Rider



RATE 65 TRANSMISSION CONNECTED SERVICE

Availability: Rate 65 is available to Transmission Connected Services, as defined by FortisAlberta's Customer Terms and Conditions of Electric Distribution Service.

Rate 65:

Transmission Charges

The Transmission Charge is the current Independent System Operator (ISO) tariff charges as billed by the Alberta Electric System Operator (AESO) flowed through directly to the Customer.

	Distribution Charges	
Service Charge		\$47.451461 /day

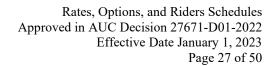
Minimum Charges:

- The Transmission Minimum Charge is the ISO tariff charges flowed through directly to the Customer; and
- The Distribution Minimum Charge is the Service Charge.

Terms and Conditions:

 FortisAlberta will apply the Terms and Conditions of the AESO to Transmission Connected Services. Each Transmission Connected Service is equivalent to the respective AESO Point of Delivery (POD) and will be billed on this rate only when FortisAlberta has a distinct System Access Service Agreement in existence with the AESO, specifically for the POD, and FortisAlberta is being charged the ISO tariff by the AESO for the POD.

- Municipal Franchise Fee Riders
- Base Transmission Adjustment Rider





RATE 66 OPPORTUNITY TRANSMISSION

Availability: Rate 66 is available to Points of Service that have:

- (a) an Electric Service Agreement with FortisAlberta under Rate 61 or Rate 63;
- (b) interval metering at the Point of Service; and
- (c) an Opportunity Transmission Agreement with FortisAlberta for the Firm Demand and the period of usage.

Rate 66 is available if FortisAlberta determines, upon receipt of the request for Opportunity Transmission, that the requested capacity at the Point of Delivery (POD) is available.

Rate 66:

Transmission	Charges
For all kWh	\$0.245757 /kWh

Distribution	Charges
For all kWh	\$0.024153 /kWh

- A Service Charge of \$75 per Opportunity Transmission Agreement will apply. The Opportunity Transmission Agreement will indicate requested Opportunity Demand and number of hours per day that the Firm Demand will be operating.
- An Opportunity Transmission Agreement is available for no more than one calendar month at a time.
- The Minimum Charge for each 24-hour (calendar day) period, in which Opportunity Demand is used, will be the total distribution tariff rate, including both the transmission and distribution charges * Contract Opportunity Demand (kW) * 6 hours.
- If the Rate 61 or Rate 63 kW [or kVA] of Capacity Charge calculated for the kW or kVA of Capacity exceeds the sum of the Firm Demand and the Maximum Opportunity Demand specified in the agreement, during any time within the period covered by the agreement, then the Firm Demand level will be increased by the excess (kW) amount. The increased Firm Demand will be the basis for billing the Point of Service's Rate 61 or 63 Point of Service for the current and subsequent billing periods.



OPTION A PRIMARY SERVICE OPTION

Availability: The Primary Service Option is available for a minimum period of 12 consecutive months to Points of Service:

- (a) currently being billed under the General Service Rate 61 or the Large General Service Rate 63 and has an Electric Service Agreement;
- (b) normally metered at a primary voltage with the customer providing the transformation to the customer's utilization voltage;
- (c) with an Expected Peak Capacity not less than 1,000 kW; and
- (d) where the total cost of the required customer-related supply facilities (including any customer-supplied transformation) is less than FortisAlberta's investment.

The Primary Service Option is not available to Rate 65.

Option A:

Distribution Charges					
Component Billing Unit kW Rate kVA Rate					
Local Facilities Credit 1 kW [or kVA] of		(\$0.017484) /kW-	(\$0.0157356)/kVA-		
	Capacity	day	day		

¹ The Local Facilities Credit is the lesser of the kW of Capacity Credit or the kVA of Capacity Credit.

Option A will be calculated based on the kW and kVA of Capacity as specified under Rate 61 General Service or Rate 63 Large General Service schedules, as applicable.

Terms and Conditions:

- The Customer Terms and Conditions of Electric Distribution Service form part of this Rate Schedule and apply to all Electricity Services supplied under this Tariff.
- All Points of Service must comply with FortisAlberta metering standards that can be found in the Service and Metering Guide available at www.fortisalberta.com.

- Municipal Franchise Fee Riders
- Rider A-1 Municipal Assessment Rider



OPTION C IDLE SERVICE OPTION

Availability: For all Points of Service, the Idle Service Option is applicable where:

- (a) the Customer chooses to De-Energize for a given period of time while leaving the applicable Facilities in place; or
- (b) due to the acts or omissions of the Customer, a Point of Service has not been enrolled with their Retailer within 30 days of the service being made available to the Customer, as provided as per the Terms and Conditions.

Option C:

Rate Class Description	Rate Code	Applicability	Idle Service Charge
Farm Breakered Service	21		
Farm Demand Metered	22	All Points of Service	
Grain Drying (Closed)	23		The Distribution Minimum Charge as per
Irrigation	26	All Points of Service during the Irrigation season from April 1 to October 31	the applicable rate schedule.
Streetlighting	31, 33 & 38	For all Fixtures	
Small General	41		
Oil and Gas Service (Closed)	44		The Minimum Charges
Oil and Gas Service	45	All Points of Service	for Distribution and Transmission as per the
General Service	61		applicable rate schedule.
Electric Vehicle Fast Charging Service	62		
Large General Service	63		

Terms and Conditions:

• The Customer Terms and Conditions of Electric Distribution Service form part of this Rate Schedule and apply to all Electricity Services supplied under this Tariff.



Rates, Options, and Riders Schedules Approved in AUC Decision 27671-D01-2022 Effective Date January 1, 2023 Page 30 of 50

• All Points of Service must comply with FortisAlberta metering standards that can be found in the Service and Metering Guide available at www.fortisalberta.com.



Rates, Options, and Riders Schedules Approved in AUC Decision 27671-D01-2022 Effective Date January 1, 2023 Page 31 of 50

OPTION D FLAT RATE OPTION

Availability: The Flat Rate Option is available to unmetered Points of Service which qualify for the Small General Service Rate 41 or Oil & Gas Service Rates 44 and 45 and which have a kW of Capacity with minimal or accurately predictable average monthly kWh consumption. The Flat Rate Option is applied for a minimum period of 12 consecutive months.

Option D:

A Flat Rate bill is calculated on the Small General Service Rate 41 or the Oil & Gas Service Rates 44 and 45, using an estimated kW of Capacity, Peak Metered Demand (in kW) and kWh consumption in the billing period.

Terms and Conditions:

- The Customer Terms and Conditions of Electric Distribution Service form part of this Rate Schedule and apply to all Electricity Services supplied under this Tariff.
- All Points of Service must comply with FortisAlberta metering standards that can be found in the Service and Metering Guide available at www.fortisalberta.com.

Application:

- (a) If the loads change over time or if the loads are no longer predictable, FortisAlberta may meter the service at the Customer's cost and bill accordingly.
- (b) For new Points of Service only: Upon agreement with and at the discretion of FortisAlberta, virtual aggregation and grouping of small connected devices with each individual device being less than 1 kW (which may be physically disparate) can be represented as a single Point of Service for billing and settlement purposes.



OPTION I INTERVAL METERING OPTION

Availability: The Interval Metering Option is available for Points of Service with a Contract Minimum Demand of less than 333 kW (which coincides with an Expected Peak Capacity of less than 500 kW), with interval meters, to enable 15-minute interval data (does not apply to a Distribution Generation (DG) Customer who own and poll the meters).

Option I:

Distribution Charges			
Component	Billing Unit	Rate	
Service Charge	Daily	\$1.073971 /day	

Terms and Conditions:

- The Customer Terms and Conditions of Electric Distribution Service form part of this Rate Schedule and apply to all Electricity Services supplied under this Tariff.
- All Points of Service must comply with FortisAlberta metering standards that can be found in the Service and Metering Guide available at www.fortisalberta.com.

- Municipal Franchise Fee Riders
- Rider A-1 Municipal Assessment Rider



OPTION M DISTRIBUTION GENERATION CREDIT/CHARGE

Availability: Option M is available to Distribution Generation (DG) Customers that are interconnected to the distribution system downstream of a FortisAlberta transmission Point of Delivery (POD) and which are exporting into the Alberta Interconnected Electric System (AIES).

DG Customers who have contracts under the provisions of the Small Power Research and Development (SPRD) Act are exempt from Option M.

Option M:

Transmission Charge / Credit

The Option M Credit or Charge will be the difference between Alberta Electric System Operator (AESO) System Access Service charges to FortisAlberta at the upstream POD with the generator in operation and the charges that would have been incurred if the generator had not been in operation, calculated based on the amount of electricity exported into the AIES at the Point of Interconnection.

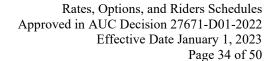
System Access Service Charges include any charges applicable at the POD in accordance with the AESO approved tariff including, but are not limited to, Demand Transmission Service (DTS) and Supply Transmission Service (STS).

In accordance with Decision 26090-D01-2021, a multiplier will be applied to the calculated DTS portion before finalizing and issuing the payment or invoice to the DG Customer.

The applied multiplier for the calculated DTS portion of Option M Distribution Generation Credit/Charge is as follows:

Year	First day when the multiplier will be applied	Multiplier	
1	Jan 1, 2022	0.8	
2	Jan 1, 2023	0.6	
3	Jan 1, 2024	0.4	
4	Jan 1, 2025	0.2	
5	Jan 1, 2026	0	

The STS portion of the Option M calculation will continue to be a flow through of AESO's STS credit or charges, on a 100 percent basis.





The Distribution Generation Credits/Charges will be calculated monthly for each DG Customer, with a maximum export capacity of 1.0 MW or greater in the month, the credits and charges will be calculated on an actual basis. For Customers below 1.0 MW, the credits and charges will be calculated based on the average credit and charge levels for those above 1.0 MW.

Distribution Charges			
Component	Billing Unit	Rate	
Service Charge	Monthly	\$40.754937 /month	

Terms and Conditions:

- The Customer Terms and Conditions of Electric Distribution Service form part of this Rate Schedule and apply to all Electricity Services supplied under this Tariff.
- All Points of Service must comply with FortisAlberta metering standards that can be found in the Service and Metering Guide available at www.fortisalberta.com.

Application:

Option M credits or charges are extended to rural electrification associations (REAs) when a REA has a distribution generation customer (excluding MG customers) interconnected to its distribution system downstream of a FortisAlberta transmission POD, and the distribution generation customer is exporting into the AIES. Option M credits or charges extended to REAs will be calculated consistent with FortisAlberta DG Customers as described above.



Rates, Options, and Riders Schedules Approved in AUC Decision 27671-D01-2022 Effective Date January 1, 2023 Page 35 of 50

RIDER E CUSTOMER SPECIFIC FACILITIES

Availability: Applicable to facilities on Customer-owned or -leased property that do not qualify

for other specific rates, as requested by the Customer and agreed to by

FortisAlberta.

The Customer Specific Facilities Rider E will be set out in an agreement between the customer and FortisAlberta and will be calculated to allow FortisAlberta to recover the revenue requirement of the applicable Facilities. The revenue requirement will be calculated on a rate base of net book value and will include Return, Income Tax, Depreciation, an Early Abandonment Adjustment and Operating and Maintenance costs.

Distribution Charges				
Component	Billing Unit	Rate		
Customer Facilities Charge	Revenue Requirement	Customer Specific		
Service Charge	Daily	\$14.034533 /day		

Application:

- (a) The charge will be based on the weighted average cost of capital and depreciation rates as approved by the Alberta Utilities Commission from time to time and a proportionate share of income taxes and operating and maintenance costs.
- (b) The charge is subject to change as new Facilities are added or currently installed Facilities are retired.
- (c) For Facilities shared among more than one customer, a separate agreement will be established for each customer making use of the Facilities.
- (d) Facilities constructed under the Customer Specific Facilities Rider E are owned and maintained by FortisAlberta.



RIDER A-1 MUNICIPAL ASSESSMENT RIDER

Availability:

The percentages below apply to the total distribution tariff charges, including both the transmission and distribution charges, at each Point of Service, excluding Riders, according to the taxation authority in which the Point of Service is located.

Rates 21, 22, 23, 26, 38, 65 and REA Wire Owners are exempt from Rider A-1

Rider A-1	Number	Name	Rider	Number	Name	Rider
	03-0002	Acme, Village Of	1.96%	01-0043	Brooks, City Of	0.97%
	01-0003	Airdrie, City Of	1.00%	02-0044	Bruderheim, Town Of	1.41%
	03-0004	Alberta Beach, S.V. Of	1.48%	11-0406	Buffalo Lk Metis	3.10%
	25-0466	Alexander First Nation	1.48%	04-0414	Burnstick Lake, S.V.	0.35%
	25-0467	Alexis Nakota Sioux Nation	2.14%	01-0046	Calgary, City Of	1.00%
	03-0005	Alix, Village Of	1.07%	02-0047	Calmar, Town Of	1.17%
	03-0007	Amisk, Village Of	1.51%	06-0049	Camrose County	0.55%
	04-0009	Argentia Beach, S.V. Of	0.35%	01-0048	Camrose, City Of	1.04%
	03-0010	Arrowwood, Village Of	1.59%	02-0050	Canmore, Town Of	0.99%
	06-0012	Athabasca County	0.44%	06-0053	Cardston County	0.57%
	02-0011	Athabasca, Town Of	1.26%	02-0052	Cardston, Town Of	0.01%
	02-0387	Banff, Town Of	1.14%	03-0054	Carmangay, Village Of	0.80%
	03-0363	Barnwell, Village Of	0.84%	03-0055	Caroline, Village Of	1.41%
	03-0013	Barons, Village Of	0.99%	02-0056	Carstairs, Town Of	1.07%
	06-0015	Barrhead #11, County Of	0.66%	04-0057	Castle Island, S.V. Of	0.44%
	02-0014	Barrhead, Town Of	1.21%	03-0061	Champion, Village Of	1.07%
	02-0016	Bashaw, Town Of	0.76%	03-0062	Chauvin, Village Of	2.16%
	02-0017	Bassano, Town Of	1.33%	01-0356	Chestermere, City of	0.89%
	03-0018	Bawlf, Village Of	1.10%	03-0064	Chipman, Village Of	1.81%
	01-0019	Beaumont, City Of	1.20%	02-0065	Claresholm, Town Of	1.12%
	06-0020	Beaver County	0.89%	06-0377	Clearwater County	0.70%
	25-0468	Beaver Lake Cree Nation	1.44%	03-0066	Clive, Village Of	1.26%
	03-0022	Beiseker, Village Of	0.94%	03-0068	Clyde, Village Of	2.27%
	02-0024	Bentley, Town Of	1.33%	02-0069	Coaldale, Town Of	0.92%
	04-0026	Betula Beach, S.V. Of	1.60%	02-0360	Coalhurst, Town Of	0.99%
	06-0506	Big Lakes County	0.40%	02-0070	Cochrane, Town Of	0.84%
	06-0382	Bighom #8, M.D. Of	0.53%	03-0076	Coutts, Village Of	1.95%
	25-0469	Big Stone Cree Nation	2.38%	03-0077	Cowley, Village Of	1.26%
	04-0384	Birch Cove, S.V. Of	0.32%	03-0078	Cremona, Village Of	1.15%
	04-0028	Birchcliff, S.V. Of	0.44%	02-0079	Crossfield, Town Of	0.52%
	03-0029	Bittem Lk, Village Of	1.37%	09-0361	Crowsnest Pass, Muni Of	1.53%
	02-0031	Blackfalds, Town Of	1.43%	04-0080	Crystal Springs, S.V. Of	0.20%
	02-0034	Bon Accord, Town Of	2.35%	06-0376	Cypress County	0.34%
	04-0367	Bondiss, S.V. Of	0.52%	03-0081	Czar, Village Of	1.26%
	06-0036	Bonnyville #87, M.D. of	(1.33%)	02-0082	Daysland, Town Of	2.03%
	02-0039	Bow Island, Town Of	0.89%	02-0086	Devon, Town Of	1.00%
	02-0040	Bowden, Town Of	0.98%	02-7662	Diamond Valley, Town Of	1.16%
	03-0041	Boyle, Village Of	1.87%	02-0088	Didsbury, Town Of	1.04%
	06-0383	Brazeau County	1.05%	02-0091	Drayton Valley, Town Of	1.04%
	03-0042	Breton, Village Of	1.77%	03-0093	Duchess, Village Of	1.16%



RIDER A-1 MUNICIPAL ASSESSMENT RIDER

Rider A-1	Number	Name	Rider	Number	Name	Rider
(continued)						
	02-0095	Eckville, Town Of	1.51%	02-0188	Killam, Town Of	1.81%
	03-0096	Edberg, Village Of	2.12%	06-0191	Kneehill County	0.64%
	03-0097	Edgerton, Village Of	1.21%	06-4353	Lac La Biche County	0.65%
	01-0098	Edmonton, City Of	1.72%	06-0193	Lac Ste Anne County	1.07%
	02-0100	Edson, Town Of	1.16%	06-0195	Lacombe County	0.39%
	25-0426	Enoch Cree Nation # 440	1.23%	01-0194	Lacombe, City Of	1.00%
	25-0427	Ermineskin Cree Nation	1.86%	04-0196	Lakeview, S.V. Of	0.82%
	03-0109	Ferintosh, Village Of	0.55%	06-0198	Lamont County	0.49%
	06-0110	Flagstaff County	0.32%	02-0197	Lamont, Town Of	1.43%
	06-0111	Foothills County	0.48%	04-0378	Larkspur, S.V. Of	0.32%
	03-0112	Foremost, Village Of	0.09%	06-0201	Leduc County	0.33%
	02-0115	Fort Macleod, Town Of	2.29%	01-0200	Leduc, City Of	0.79%
	06-0118	Forty Mile #8, County Of	0.46%	02-0202	Legal, Town Of	1.73%
	01-0117	Ft Saskatchewan, City Of	0.83%	06-0507	Lesser Slave #124, M.D.	0.58%
	04-0123	Ghost Lake, S.V. Of	0.49%	06-0204	Lethbridge County	0.40%
	02-0124	Gibbons, Town Of	1.37%	01-0203	Lethbridge, City Of	0.44%
	03-0128	Glenwood, Village Of	1.79%	03-0207	Lomond, Village Of	1.64%
	04-0129	Golden Days, S.V. Of	0.78%	03-0208	Longview, Village Of	0.74%
	04-0134	Grandview, S.V. Of	0.63%	03-0209	Lougheed, Village Of	3.54%
	02-0135	Granum, Town Of	0.50%	02-0211	Magrath, Town Of	1.16%
	06-0481	Greenview #16, M.D. Of	0.19%	04-0210	Ma-Me-O Beach, S.V. Of	0.94%
	04-0138	Gull Lake, S.V. Of	0.07%	02-0215	Mayerthorpe, Town Of	2.41%
	04-0358	Half Moon Bay, S.V. Of	0.43%	04-0359	Mewatha Beach, S.V. Of	0.51%
	02-0143	Hardisty, Town Of	1.04%	02-0218	Milk River, Town Of	1.72%
	03-0144	Hay Lakes, Village Of	1.71%	02-0219	Millet, Town Of	1.94% 1.98%
	02-0148	High River, Town Of	1.05%	03-0220	Milo, Village Of	
	03-0149	Hill Spring, Village Of	1.04%	06-0222	Minburn # 27, County Of	1.25%
	02-0151 03-0152	Hinton, Town Of	0.67% 2.22%	02-0224 06-0226	Morinville, Town Of	1.05% 0.70%
	03-0152	Holden, Village Of		04-0220	Mountain View County	4.30%
	03-0153	Hughendon, Village Of	1.36%	02-0232	Nakamun Park, S.V. Of Nanton, Town Of	1.07%
	07-0168	Hussar, Village Of ID No. 13	1.28% 0.20%	03-0232		0.55%
	07-0108	ID No. 4	0.28%	06-0235	New Norway, Village Of	0.33%
	07-0159	ID No. 9	0.28%	02-0236	Newell, County Of Nobleford, Town Of	0.61%
	02-0180	Innisfail, Town Of	0.60%	04-0237	Norglenwold, S.V. Of	0.37%
	03-0182	Irma, Village Of	1.36%	04-0237	Norris Beach, S.V. Of	1.00%
	02-0183	Irricana, Town Of	1.22%	25-0442	O'Chiese First Nation	0.75%
	04-0185	Island Lake, S.V. Of	0.97%	02-0238	Okotoks, Town Of	0.73%
	04-0183	Island Lk South, S.V. Of	0.49%	02-0238	Olds, Town Of	0.59%
	04-0308	Itaska Beach, S.V. Of	0.75%	02-0239	Onoway, Town Of	1.39%
	04-0180	Jarvis Bay, S.V. Of	0.73%	06-0512	Opportunity 17, M.D. Of	2.79%
	07-0373	Kananaskis I.D.	0.21%	06-0312	Paintearth No. 18, County of	
	04-0187	Kapasiwin, S.V. Of	2.00%	04-0374	Parkland Beach, S.V. Of	1.00%
		Kikino Metis			Parkland County	
	11-0411	Kikilo ivieus	2.61%	06-0245	raikiand County	0.55%



RIDER A-1 MUNICIPAL ASSESSMENT RIDER

25-0444	Rider A-1	Number	Name I	Rider	Number	Name	Rider
02-0248	(continued)						
02-0249 Picture Butte, Town Of 0.78% 04-0306 Sundance Beach, S.V. Of 0.62% 06-0251 Pincher Creek #9, M.D. Of 0.75% 02-0307 Sunder, Town Of 1.16% 04-0357 Bunder, Town Of 1.16% 04-0253 Point Alison, Village Of 0.60% 04-0357 Sunset Beach, S.V. Of 0.77% 06-0255 Ponoka Country 0.72% 04-0308 Sunset Point, S.V. Of 0.97% 04-0256 Poplar Bay, S.V. Of 0.54% 06-0312 Taber, M.D. Of 0.61% 06-0258 Provost #52, M.D. Of 0.33% 02-0311 Taber, Town Of 0.53% 02-0311 Taber, Town Of 0.75% 02-0257 Provost, Town Of 1.67% 06-0314 Thorhild Country 1.34% 06-0501 Ranchland #66, M.D. Of 0.77% 02-0315 Thorsby, Town of 1.07% 06-0261 Raymond, Town Of 1.36% 02-0318 Tofield, Town 1.58% 06-0263 Red Deer Country 0.77% 25-0448 Tsuu Tina Nation 3.31% 01-0262 Red Deer, City Of 0.25% 04-0324 Val Quentin, S.V. Of 0.87% 02-0266 Rimbey, Town Of 1.11% 02-0326 Vauxhall, Town Of 1.22% 02-0268 Rocky Mtn House, Town 1.11% 02-0331 Viking, Town Of 1.77% 06-0329 Rocky View Country 0.43% 06-0334 Vulcan, Town Of 1.78% 03-0272 Rosemary, Village Of 0.86% 02-0333 Vulcan, Town Of 1.16% 04-0273 Rose Haven, S.V. Of 2.28% 06-0336 Wainwright, Town Of 1.23% 04-0277 Sandy Beach, S.V. Of 2.28% 06-0336 Wainwright, Town Of 0.90% 04-0277 Sandy Beach, S.V. Of 2.28% 04-0340 Wainwright, Town Of 0.90% 04-0279 Seba Beach, S.V. Of 1.29% 03-0338 Warburg, Village Of 0.2080 Sedgewick, Town Of 1.11% 06-0340 Wainwright, Town Of 0.90% 04-0279 Seba Beach, S.V. Of 0.56% 04-0370 West Baptiste, S.V. Of 0.40% 04-0288 Sulver Baach, S.V. Of 0.56% 04-0370 West Baptiste, S.V. Of 0.40% 04-0288 Sulver Baach, S.V. Of 0.56% 04-0370 West Baptiste, S.V. Of 0.40% 04-0288 Southview, S.V. Of 0.56% 04-0370 West Baptiste, S.V. Of 0.40% 04-0288 Southview, S.V. Of 0.56% 04-0370 West Baptiste, S.V. Of 0.40% 04-0289 Struce Grove, City Of 1.30% 06-0349 West Skiwn #10, Country 1.33% 03-0290 Spring Lake,V. 0.84% 01-02-0350 Whitecourt, Town Of 1.30% 04-0292 St. Albert, City Of 1.30% 04-0371 Whitespering Hills, S.V. Of 0.98% 02-0395 Standard, Village Of 1.27% 02-0350 Whitecourt, Town Of 0.98% 02-0297 Standard, Villag		25-0444	Paul First Nation	0.99%		Sturgeon County	0.51%
06-0251 Pincher Creek #9, M.D. Of 0.75% 02-0307 Sundre, Town Of 1.16%		02-0248	Penhold, Town Of	1.39%	04-0388	•	0.40%
02-0250			Picture Butte, Town Of		04-0306	Sundance Beach, S.V. Of	0.62%
04-0253 Point Alison, Village Of 06.00% 04-0357 Sunset Beach, S.V. Of 0.97% 1.77% 06-0255 Ponoka County 0.72% 04-0308 Sunset Point, S.V. Of 0.97% 02-0254 Ponoka, Town of 0.31% 02-0310 Sulvan Lake, Town Of 0.53% 04-0256 Poplar Bay, S.V. Of 0.54% 06-0312 Taber, M.D. Of 0.61% 06-0258 Provost #52, M.D. Of 0.33% 02-0311 Taber, Town Of 0.75% 02-0257 Provost #52, M.D. Of 0.77% 02-0315 Taber, Town Of 0.75% 06-0314 Thorrbild County 1.34% 06-0501 Ranchland #66, M.D. Of 0.77% 02-0315 Thorrbild County 1.34% 06-0510 Ranchland #66, M.D. Of 0.77% 02-0318 Tofield, Town 1.58% 1.58% 06-0261 Rad Deer County 0.77% 25-0448 Tsuu Tina Nation 3.31% 01-0262 Red Deer, City Of 0.25% 04-0324 Val Quentin, S.V. Of 0.87% 02-0265 Redwater, Town Of 1.17% 02-0326 Valualli, Town Of 1.22% 02-0266 Reimbey, Town Of 0.95% 06-03329 Vermilion River, County of 0.38% 02-0268 Rocky Min House, Town 1.11% 02-0331 Viking, Town Of 1.71% 06-0340 Valual County 0.78% 03-0270 Rockyford, Village Of 0.86% 02-0333 Vulcan County 0.78% 03-0276 Ryley, Village Of 0.24% 06-0336			Pincher Creek #9, M.D. O	f 0.75%	02-0307	Sundre, Town Of	
06-0255 Ponoka County 0.72% 04-0308 Sunset Point, S.V. Of 0.97% 02-0254 Ponoka, Town of (0.31%) 02-0310 Sylvan Lake, Town Of 1.35% 04-0256 Poplar Bay, S.V. Of 0.54% 06-0312 Taber, M.D. Of 0.61% 06-0258 Provost #52, M.D. Of 0.33% 02-0311 Taber, Town Of 0.75% 02-0257 Provost, Town Of 1.67% 06-0314 Thorhild County 1.34% 06-0501 Ranchland #66, M.D. Of 0.77% 02-0315 Thorsby, Town of 1.07% 02-0261 Raymond, Town Of 1.36% 02-0318 Tofield, Town 1.58% 06-0263 Red Deer County 0.77% 22-0448 Tsuu Tina Nation 3.31% 01-0262 Red Deer, City Of 0.25% 04-0324 Val Quentin, S.V. Of 0.87% 02-0266 Rimbey, Town Of 1.17% 02-0326 Vauxhall, Town Of 1.22% 02-0266 Rimbey, Town Of 0.95% 06-0339 Viking, Town Of 1.71% 06-0269 Rocky View County 0.43% 06-0334 Vulcan County 0.78% 03-0270 Rockyford, Village Of 0.86% 02-0333 Vulcan, Town Of 1.16% 03-0272 Rosemary, Village Of 2.19% 02-0335 Wainwright, Town Of 0.23% 03-0276 Ryley, Village Of 2.19% 03-0335 Wainwright, Town Of 0.23% 04-0277 Sandy Beach, S.V. Of 2.48% 04-0380 Wainwright, Town Of 0.25% 04-0277 Sab Beach, S.V. Of 2.48% 04-0330 Warner, Village Of 1.30% 04-0279 Seba Beach, S.V. Of 2.75% 04-0370 Warner, Village Of 1.30% 04-0282 Silver Baach, S.V. Of 0.56% 04-0370 Warner, Village Of 1.30% 04-0288 Southview, S.V. Of 0.56% 04-0370 West Baptiste, S.V. Of 0.75% 04-0288 South Baptiste, S.V. Of 0.99% 06-0346 Westlock County 1.55% 04-0288 Southwiew, S.V. Of 0.99% 06-0346 Westlock, Town Of 1.30% 04-0282 Silver Sands, S.V. Of 0.99% 06-0346 Westlock, Town Of 1.30% 04-0288 Southview, S.V. Of 0.99% 06-0346 Westlock, Town Of 1.30% 04-0288 Southview, S.V. Of 0.56% 04-0370 Whispering Hills, S.V. Of 0.43% 04-0288 Southview, S.V. Of 0.56% 04-0370 Whispering Hills, S.V. Of 0.43% 04-0297 Spring Lake,			•			Sunrise Beach, S.V. Of	
02-0254 Ponoka, Town of (0.31%) 02-0310 Sylvan Lake, Town Of 1.35% 04-0256 Poplar Bay, S.V. Of 0.54% 06-0312 Taber, M.D. Of 0.61% 06-0258 Provost #52, M.D. Of 0.33% 02-0311 Taber, Town Of 0.75% 02-0257 Provost, Town Of 1.67% 06-0314 Thorhild County 1.34% 06-0501 Ranchland #66, M.D. Of 0.77% 02-0315 Thorsby, Town of 1.07% 02-0261 Raymond, Town Of 1.36% 02-0318 Tofield, Town 1.58% 06-0263 Red Deer, City Of 0.25% 04-0324 Val Quentin, S.V. Of 0.87% 02-0265 Redwater, Town Of 1.17% 02-0326 Vauxhall, Town Of 1.22% 02-0266 Rimbey, Town Of 0.95% 06-0329 Vermilion River, County of 0.38% 02-0268 Rocky Mtn House, Town 1.11% 02-0331 Viking, Town Of 1.71% 04-0269 Rocky View County 0.43% 06-0334 Vulcan County 0.78%			Point Alison, Village Of	0.60%		Sunset Beach, S.V. Of	
04-0256 Poplar Bay, S.V. Of 0.54% 06-0312 Taber, M.D. Of 0.61% 06-0258 Provost #52, M.D. Of 0.33% 02-0311 Taber, Town Of 0.75% 02-0257 Provost, Town Of 1.67% 06-0314 Thorfild County 1.34% 06-0501 Ranchland #66, M.D. Of 0.77% 02-0318 Thorsby, Town of 1.07% 06-0261 Raymond, Town Of 1.36% 02-0318 Tofield, Town 1.58% 06-0263 Red Deer County 0.77% 25-0448 Tsuu Tina Nation 3.31% 01-0262 Red Deer, City Of 0.25% 04-0324 Val Quentin, S.V. Of 0.87% 02-0265 Redwater, Town Of 1.17% 02-0326 Vauxhall, Town Of 1.22% 02-0266 Rimbey, Town Of 0.95% 06-0329 Vermilion River, County of 0.38% 02-0268 Rocky Mth House, Town 1.11% 02-0331 Viking, Town Of 1.71% 06-0269 Rocky Mth House, Town 1.11% 02-0331 Vulcan, Town Of 1.17%		06-0255	Ponoka County	0.72%	04-0308	Sunset Point, S.V. Of	0.97%
06-0258			Ponoka, Town of			•	
02-0257 Provost, Town Of 1.67% 06-0314 Thorhild County 1.34% 06-0501 Ranchland #66, M.D. Of 0.77% 02-0315 Thorsby, Town of 1.07% 02-0261 Raymond, Town Of 1.36% 02-0318 Tofield, Town 1.58% 06-0263 Red Deer County 0.77% 25-0448 Tsuu Tina Nation 3.31% 01-0262 Red Deer, City Of 0.25% 04-0324 Val Quentin, S.V. Of 0.87% 02-0265 Redwater, Town Of 1.17% 02-0326 Vauxhall, Town Of 1.22% 02-0268 Rocky Mtn House, Town 1.11% 02-0331 Viking, Town Of 1.71% 06-0269 Rocky Mtn House, Town 1.11% 02-0331 Viking, Town Of 1.71% 03-0270 Rockyford, Village Of 0.86% 02-0333 Vulcan, Town Of 1.16% 03-0272 Rosemary, Village Of 0.86% 02-0333 Vulcan, Town Of 1.16% 03-0272 Rosemary, Village Of 2.28% 06-0336 Wabamun, Village Of 2.44%		04-0256	Poplar Bay, S.V. Of	0.54%	06-0312	Taber, M.D. Of	0.61%
06-0501 Ranchland #66, M.D. Of 0.77% 02-0315 Thorsby, Town of 1.07% 02-0261 Raymond, Town Of 1.36% 02-0318 Tofield, Town 1.58% 06-0263 Red Deer County 0.77% 25-0448 Tsuu Tina Nation 3.31% 01-0262 Red Deer, City Of 0.25% 04-0324 Val Quentin, S.V. Of 0.87% 02-0265 Redwater, Town Of 1.17% 02-0336 Vauxhall, Town Of 1.22% 02-0266 Rimbey, Town Of 0.95% 06-0329 Vermilion River, County of 0.38% 02-0268 Rocky Mtn House, Town 1.11% 02-0331 Viking, Town Of 1.71% 06-0269 Rocky View County 0.43% 06-0334 Vulcan County 0.78% 03-0272 Rosemary, Village Of 0.86% 02-0333 Vulcan, Town Of 1.16% 03-0272 Rosemary, Village Of 1.74% 03-0364 Wabamun, Village Of (2.44%) 04-0273 Ross Haven, S.V. Of 2.28% 06-0336 Wainwright #61, M.D. Of 1.23% 03-0276 Ryley, Village Of 2.19% 02-0335 Wainwright, Town Of 0.90% 04-0277 Sandy Beach, S.V. Of 2.48% 04-0380 Waiparous, S.V. Of 0.40% 02-0280 Sedgewick, Town Of 1.11% 06-0340 Warburg, Village Of 2.50419 Siksika Nation 1.15% 03-0339 Warner, Village Of 0.75% 02-0280 Sedgewick, Town Of 1.11% 06-0340 Warner, Village Of 0.75% 04-0282 Silver Beach, S.V. Of 0.56% 04-0370 West Baptiste, S.V. Of 0.43% 04-0283 Silver Sands, S.V. Of 0.75% 04-0344 West Cove, S.V. Of 0.43% 04-0288 Southview, S.V. Of 3.48% 02-0345 Westlock County 1.55% 04-0288 Southview, S.V. Of 0.84% 01-0347 Wetaskiwin, City Of 1.30% 04-0288 Southview, S.V. Of 1.06% 06-0349 Wheatland County 0.40% 01-0292 St. Albert, City Of 1.30% 04-0359 Standard, Village Of 1.27% 02-0350 Whitecourt, Town Of 0.98% 02-0297 Stavely, Town Of 0.55% 06-0353 Willow Creek #26, M.D. 0.50% 02-0297 Stavely, Town Of 0.55% 06-0353 Willow Creek #26, M.D. 0.50% 02-0297 Stavely, Town Of 0.55% 06-0353 Willow Creek #26, M.D. 0.50% 02-0297 Stavely, Town Of 0.55% 06-0353 Wil		06-0258	Provost #52, M.D. Of	0.33%	02-0311	Taber, Town Of	0.75%
02-0261 Raymond, Town Of 1.36% 02-0318 Tofield, Town 1.58% 06-0263 Red Deer County 0.77% 25-0448 Tsuu Tina Nation 3.31% 01-0262 Red Deer, City Of 0.25% 04-0324 Val Quentin, S.V. Of 0.87% 02-0265 Redwater, Town Of 1.17% 02-0326 Vauxhall, Town Of 1.22% 02-0268 Rocky Mtn House, Town 1.11% 02-0331 Viking, Town Of 1.71% 06-0269 Rocky View County 0.43% 06-0334 Vulcan County 0.78% 03-0270 Rockyford, Village Of 0.86% 02-0333 Vulcan, Town Of 1.16% 03-0272 Rosemary, Village Of 1.74% 03-0364 Wabamun, Village Of (2.44%) 04-0273 Ross Haven, S.V. Of 2.28% 06-0336 Wainwright, #On Of 1.23% 04-0277 Sandy Beach, S.V. Of 2.48% 04-0380 Wainwright, #On Of 0.90% 04-0279 Seba Beach, S.V. Of 1.29% 03-0338 Warburg, Village Of 2.66% </th <th></th> <th></th> <th>•</th> <th></th> <th>06-0314</th> <th>Thorhild County</th> <th></th>			•		06-0314	Thorhild County	
06-0263 Red Deer County 0.77% 25-0448 Tsuu Tina Nation 3.31% 01-0262 Red Deer, City Of 0.25% 04-0324 Val Quentin, S.V. Of 0.87% 02-0265 Redwater, Town Of 1.17% 02-0326 Vauxhall, Town Of 1.22% 02-0266 Rimbey, Town Of 0.95% 06-0329 Vermilion River, County of 0.38% 02-0268 Rocky Mtn House, Town 1.11% 02-0331 Viking, Town Of 1.71% 06-0269 Rocky View County 0.43% 06-0334 Vulcan County 0.78% 03-0270 Rockyford, Village Of 0.86% 02-0333 Vulcan, Town Of 1.16% 03-0272 Rosemary, Village Of 1.74% 03-0364 Wabamun, Village Of 2.44%) 04-0273 Ross Haven, S.V. Of 2.28% 06-0335 Wainwright, Town Of 0.20% 04-0276 Ryley, Village Of 2.19% 02-0335 Wainwright, Town Of 0.90% 04-0279 Seba Beach, S.V. Of 1.29% 03-0338 Warburg, Village Of 2.66% </th <th></th> <th>06-0501</th> <th>Ranchland #66, M.D. Of</th> <th></th> <th></th> <th></th> <th></th>		06-0501	Ranchland #66, M.D. Of				
01-0262 Red Deer, City Of 0.25% 04-0324 Val Quentin, S.V. Of 0.87% 02-0265 Redwater, Town Of 1.17% 02-0326 Vauxhall, Town Of 1.22% 02-0266 Rimbey, Town Of 0.95% 06-0329 Vermilion River, County of 0.38% 02-0268 Rocky Mtn House, Town 1.11% 02-0331 Viking, Town Of 1.71% 06-0269 Rocky View County 0.43% 06-0334 Vulcan County 0.78% 03-0270 Rockyford, Village Of 0.86% 02-0333 Vulcan, Town Of 1.16% 03-0272 Rosemary, Village Of 1.74% 03-0364 Wabamun, Village Of (2.44%) 04-0273 Ross Haven, S.V. Of 2.28% 06-0336 Wainwright #61, M.D. Of 1.23% 03-0276 Ryley, Village Of 2.19% 02-0335 Wainwright, Town Of 0.90% 04-0277 Sandy Beach, S.V. Of 1.29% 03-0338 Warburg, Village Of 2.66% 02-0280 Sedgewick, Town Of 1.11% 06-0340 Warrer#5, County Of		02-0261	•			Tofield, Town	
02-0265 Redwater, Town Of 1.17% 02-0326 Vauxhall, Town Of 1.22% 02-0266 Rimbey, Town Of 0.95% 06-0329 Vermilion River, County of 0.38% 02-0268 Rocky Mtn House, Town 1.11% 02-0331 Viking, Town Of 1.71% 06-0269 Rocky View County 0.43% 06-0334 Vulcan County 0.78% 03-0270 Rockyford, Village Of 0.86% 02-0333 Vulcan, Town Of 1.16% 03-0272 Rosemary, Village Of 1.74% 03-0364 Wabamun, Village Of (2.44%) 04-0273 Ross Haven, S.V. Of 2.28% 06-0336 Wainwright #61, M.D. Of 1.23% 03-0276 Ryley, Village Of 2.19% 02-0335 Wainwright, Town Of 0.90% 04-0277 Sandy Beach, S.V. Of 2.48% 04-0380 Waiparous, S.V. Of 0.40% 04-0279 Seba Beach, S.V. Of 1.29% 03-0338 Warburg, Village Of 2.66% 02-0280 Sedgewick, Town Of 1.11% 06-0340 Warner, Village Of			Red Deer County			Tsuu T'ina Nation	
02-0266 Rimbey, Town Of 0.95% 06-0329 Vermilion River, County of 0.38% 02-0268 Rocky Mtn House, Town 1.11% 02-0331 Viking, Town Of 1.71% 06-0269 Rocky View County 0.43% 06-0334 Vulcan County 0.78% 03-0270 Rockyford, Village Of 0.86% 02-0333 Vulcan, Town Of 1.16% 03-0272 Rosemary, Village Of 1.74% 03-0364 Wabamun, Village Of (2.44%) 04-0273 Ross Haven, S.V. Of 2.28% 06-0336 Wainwright, Town Of 1.23% 03-0276 Ryley, Village Of 2.19% 02-0335 Wainwright, Town Of 0.90% 04-0277 Sandy Beach, S.V. Of 2.48% 04-0380 Waiparous, S.V. Of 0.40% 04-0279 Seba Beach, S.V. Of 1.29% 03-0338 Warburg, Village Of 2.66% 02-0280 Sedgewick, Town Of 1.11% 06-0340 Warner #5, County Of 0.75% 25-0419 Siksika Nation 1.15% 03-0339 Warner, Village Of		01-0262		0.25%		•	
02-0268 Rocky Mtn House, Town 1.11% 02-0331 Viking, Town Of 1.71% 06-0269 Rocky View County 0.43% 06-0334 Vulcan County 0.78% 03-0270 Rockyford, Village Of 0.86% 02-0333 Vulcan, Town Of 1.16% 03-0272 Rosemary, Village Of 1.74% 03-0364 Wabamun, Village Of (2.44%) 04-0273 Ross Haven, S.V. Of 2.28% 06-0336 Wainwright, M.D. Of 1.23% 03-0276 Ryley, Village Of 2.19% 02-0335 Wainwright, Town Of 0.90% 04-0277 Sandy Beach, S.V. Of 2.48% 04-0380 Waiparous, S.V. Of 0.40% 04-0279 Seba Beach, S.V. Of 1.29% 03-0338 Warburg, Village Of 2.66% 02-0280 Sedgewick, Town Of 1.11% 06-0340 Warner, Village Of 1.30% 04-0281 Siksika Nation 1.15% 03-0339 Warner, Village Of 1.30% 04-0282 Silver Beach, S.V. Of 0.56% 04-0370 West Baptiste, S.V. Of			•	1.17%		•	
06-0269 Rocky View County 0.43% 06-0334 Vulcan County 0.78% 03-0270 Rockyford, Village Of 0.86% 02-0333 Vulcan, Town Of 1.16% 03-0272 Rosemary, Village Of 1.74% 03-0364 Wabamun, Village Of (2.44%) 04-0273 Ross Haven, S.V. Of 2.28% 06-0336 Wainwright, Town Of 0.90% 03-0276 Ryley, Village Of 2.19% 02-0335 Wainwright, Town Of 0.90% 04-0277 Sandy Beach, S.V. Of 2.48% 04-0380 Waiparous, S.V. Of 0.40% 04-0279 Seba Beach, S.V. Of 1.29% 03-0338 Warburg, Village Of 2.66% 02-0280 Sedgewick, Town Of 1.11% 06-0340 Wamer #5, County Of 0.75% 25-0419 Siksika Nation 1.15% 03-0339 Warmer, Village Of 1.30% 04-0282 Silver Beach, S.V. Of 0.56% 04-0370 West Baptiste, S.V. Of 0.43% 04-0283 Silver Sands, S.V. Of 0.75% 04-0344 West Cove, S.V. Of						•	
03-0270 Rockyford, Village Of 0.86% 02-0333 Vulcan, Town Of 1.16% 03-0272 Rosemary, Village Of 1.74% 03-0364 Wabamun, Village Of (2.44%) 04-0273 Ross Haven, S.V. Of 2.28% 06-0336 Wainwright, Town Of 1.23% 03-0276 Ryley, Village Of 2.19% 02-0335 Wainwright, Town Of 0.90% 04-0277 Sandy Beach, S.V. Of 2.48% 04-0380 Waiparous, S.V. Of 0.40% 04-0279 Seba Beach, S.V. Of 1.29% 03-0338 Warburg, Village Of 2.66% 02-0280 Sedgewick, Town Of 1.11% 06-0340 Warner #5, County Of 0.75% 25-0419 Siksika Nation 1.15% 03-0339 Warner, Village Of 1.30% 04-0282 Silver Beach, S.V. Of 0.56% 04-0370 West Baptiste, S.V. Of 0.43% 04-0283 Silver Sands, S.V. Of 2.75% 04-0344 West Cove, S.V. Of 1.06% 04-0288 South Baptiste, S.V. Of 0.99% 06-0346 Westlock, Town Of <th></th> <th></th> <th></th> <th></th> <th></th> <th></th> <th></th>							
03-0272 Rosemary, Village Of 1.74% 03-0364 Wabamun, Village Of (2.44%) 04-0273 Ross Haven, S.V. Of 2.28% 06-0336 Wainwright #61, M.D. Of 1.23% 03-0276 Ryley, Village Of 2.19% 02-0335 Wainwright, Town Of 0.90% 04-0277 Sandy Beach, S.V. Of 2.48% 04-0380 Waiparous, S.V. Of 0.40% 04-0279 Seba Beach, S.V. Of 1.29% 03-0338 Warburg, Village Of 2.66% 02-0280 Sedgewick, Town Of 1.11% 06-0340 Warner #5, County Of 0.75% 25-0419 Siksika Nation 1.15% 03-0339 Warner, Village Of 1.30% 04-0282 Silver Beach, S.V. Of 0.56% 04-0370 West Baptiste, S.V. Of 0.43% 04-0283 Silver Sands, S.V. Of 2.75% 04-0344 West Cove, S.V. Of 1.06% 04-0369 South Baptiste, S.V. Of 0.99% 06-0346 Westlock County 1.55% 04-0288 Southview, S.V. Of 3.48% 02-0345 Westlock, Town Of </th <th></th> <th></th> <th>Rocky View County</th> <th></th> <th></th> <th>•</th> <th></th>			Rocky View County			•	
04-0273 Ross Haven, S.V. Of 2.28% 06-0336 Wainwright #61, M.D. Of 1.23% 03-0276 Ryley, Village Of 2.19% 02-0335 Wainwright, Town Of 0.90% 04-0277 Sandy Beach, S.V. Of 2.48% 04-0380 Waiparous, S.V. Of 0.40% 04-0279 Seba Beach, S.V. Of 1.29% 03-0338 Warburg, Village Of 2.66% 02-0280 Sedgewick, Town Of 1.11% 06-0340 Warner #5, County Of 0.75% 25-0419 Siksika Nation 1.15% 03-0339 Warner, Village Of 1.30% 04-0282 Silver Beach, S.V. Of 0.56% 04-0370 West Baptiste, S.V. Of 0.43% 04-0283 Silver Sands, S.V. Of 2.75% 04-0344 West Cove, S.V. Of 1.06% 04-0369 South Baptiste, S.V. Of 0.99% 06-0346 Westlock County 1.55% 04-0288 Southview, S.V. Of 3.48% 02-0345 Westlock, Town Of 1.30% 08-0142 Special Areas 0.46% 06-0348 Wetaskiwin, City Of			_			Vulcan, Town Of	1.16%
03-0276 Ryley, Village Of 2.19% 02-0335 Wainwright, Town Of 0.90% 04-0277 Sandy Beach, S.V. Of 2.48% 04-0380 Waiparous, S.V. Of 0.40% 04-0279 Seba Beach, S.V. Of 1.29% 03-0338 Warburg, Village Of 2.66% 02-0280 Sedgewick, Town Of 1.11% 06-0340 Warner, Village Of 0.75% 25-0419 Siksika Nation 1.15% 03-0339 Warner, Village Of 1.30% 04-0282 Silver Beach, S.V. Of 0.56% 04-0370 West Baptiste, S.V. Of 0.43% 04-0283 Silver Sands, S.V. Of 2.75% 04-0344 West Cove, S.V. Of 1.06% 04-0369 South Baptiste, S.V. Of 0.99% 06-0346 Westlock County 1.55% 04-0288 Southview, S.V. Of 3.48% 02-0345 Westlock, Town Of 1.30% 08-0142 Special Areas 0.46% 06-0348 Wetaskiwin #10, County 1.31% 03-0099 Spring Lake, V. 0.84% 01-0347 Wetaskiwin, City Of		03-0272		1.74%	03-0364	Wabamun, Village Of	
04-0277 Sandy Beach, S.V. Of 2.48% 04-0380 Waiparous, S.V. Of 0.40% 04-0279 Seba Beach, S.V. Of 1.29% 03-0338 Warburg, Village Of 2.66% 02-0280 Sedgewick, Town Of 1.11% 06-0340 Warner #5, County Of 0.75% 25-0419 Siksika Nation 1.15% 03-0339 Warner, Village Of 1.30% 04-0282 Silver Beach, S.V. Of 0.56% 04-0370 West Baptiste, S.V. Of 0.43% 04-0283 Silver Sands, S.V. Of 2.75% 04-0344 West Cove, S.V. Of 1.06% 04-0369 South Baptiste, S.V. Of 0.99% 06-0346 Westlock County 1.55% 04-0288 Southview, S.V. Of 3.48% 02-0345 Westlock, Town Of 1.30% 08-0142 Special Areas 0.46% 06-0348 Wetaskiwin #10, County 1.31% 03-0099 Spring Lake, V. 0.84% 01-0347 Wetaskiwin, City Of 1.54% 01-0291 Spruce Grove, City Of 1.06% 06-0349 Wheatland County <		04-0273	Ross Haven, S.V. Of	2.28%	06-0336	Wainwright #61, M.D. Of	
04-0279 Seba Beach, S.V. Of 1.29% 03-0338 Warburg, Village Of 2.66% 02-0280 Sedgewick, Town Of 1.11% 06-0340 Warner #5, County Of 0.75% 25-0419 Siksika Nation 1.15% 03-0339 Warner, Village Of 1.30% 04-0282 Silver Beach, S.V. Of 0.56% 04-0370 West Baptiste, S.V. Of 0.43% 04-0283 Silver Sands, S.V. Of 2.75% 04-0344 West Cove, S.V. Of 1.06% 04-0369 South Baptiste, S.V. Of 0.99% 06-0346 Westlock County 1.55% 04-0288 Southview, S.V. Of 3.48% 02-0345 Westlock, Town Of 1.30% 08-0142 Special Areas 0.46% 06-0348 Wetaskiwin #10, County 1.31% 03-0099 Spring Lake, V. 0.84% 01-0347 Wetaskiwin, City Of 1.54% 01-0291 Spruce Grove, City Of 1.06% 06-0349 Wheatland County 0.40% 01-0292 St. Albert, City Of 1.30% 04-0371 Whispering Hills, S.V. Of		03-0276	Ryley, Village Of	2.19%	02-0335	_	
02-0280 Sedgewick, Town Of 1.11% 06-0340 Warner #5, County Of 0.75% 25-0419 Siksika Nation 1.15% 03-0339 Warner, Village Of 1.30% 04-0282 Silver Beach, S.V. Of 0.56% 04-0370 West Baptiste, S.V. Of 0.43% 04-0283 Silver Sands, S.V. Of 2.75% 04-0344 West Cove, S.V. Of 1.06% 04-0369 South Baptiste, S.V. Of 0.99% 06-0346 Westlock County 1.55% 04-0288 Southview, S.V. Of 3.48% 02-0345 Westlock, Town Of 1.30% 08-0142 Special Areas 0.46% 06-0348 Wetaskiwin #10, County 1.31% 03-0099 Spring Lake, V. 0.84% 01-0347 Wetaskiwin, City Of 1.54% 01-0291 Spruce Grove, City Of 1.06% 06-0349 Wheatland County 0.40% 01-0292 St. Albert, City Of 1.30% 04-0371 Whispering Hills, S.V. Of 0.43% 03-0295 Standard, Village Of 1.27% 02-0350 Whitecourt, Town Of		04-0277	_	2.48%	04-0380	Waiparous, S.V. Of	
25-0419 Siksika Nation 1.15% 03-0339 Warner, Village Of 1.30% 04-0282 Silver Beach, S.V. Of 0.56% 04-0370 West Baptiste, S.V. Of 0.43% 04-0283 Silver Sands, S.V. Of 2.75% 04-0344 West Cove, S.V. Of 1.06% 04-0369 South Baptiste, S.V. Of 0.99% 06-0346 Westlock County 1.55% 04-0288 Southview, S.V. Of 3.48% 02-0345 Westlock, Town Of 1.30% 08-0142 Special Areas 0.46% 06-0348 Wetaskiwin #10, County 1.31% 03-0099 Spring Lake, V. 0.84% 01-0347 Wetaskiwin, City Of 1.54% 01-0291 Spruce Grove, City Of 1.06% 06-0349 Wheatland County 0.40% 01-0292 St. Albert, City Of 1.30% 04-0371 Whispering Hills, S.V. Of 0.43% 03-0295 Standard, Village Of 1.27% 02-0350 Whitecourt, Town Of 0.98% 02-0297 Stavely, Town Of 0.55% 06-0353 Willow Creek #26, M.D.		04-0279	Seba Beach, S.V. Of	1.29%	03-0338	Warburg, Village Of	2.66%
04-0282 Silver Beach, S.V. Of 0.56% 04-0370 West Baptiste, S.V. Of 0.43% 04-0283 Silver Sands, S.V. Of 2.75% 04-0344 West Cove, S.V. Of 1.06% 04-0369 South Baptiste, S.V. Of 0.99% 06-0346 Westlock County 1.55% 04-0288 Southview, S.V. Of 3.48% 02-0345 Westlock, Town Of 1.30% 08-0142 Special Areas 0.46% 06-0348 Wetaskiwin #10, County 1.31% 03-0099 Spring Lake, V. 0.84% 01-0347 Wetaskiwin, City Of 1.54% 01-0291 Spruce Grove, City Of 1.06% 06-0349 Wheatland County 0.40% 01-0292 St. Albert, City Of 1.30% 04-0371 Whispering Hills, S.V. Of 0.43% 03-0295 Standard, Village Of 1.27% 02-0350 Whitecourt, Town Of 0.98% 02-0297 Stavely, Town Of 0.55% 06-0353 Willow Creek #26, M.D. 0.50%		02-0280		1.11%	06-0340	Warner #5, County Of	
04-0283 Silver Sands, S.V. Of 2.75% 04-0344 West Cove, S.V. Of 1.06% 04-0369 South Baptiste, S.V. Of 0.99% 06-0346 Westlock County 1.55% 04-0288 Southview, S.V. Of 3.48% 02-0345 Westlock, Town Of 1.30% 08-0142 Special Areas 0.46% 06-0348 Wetaskiwin #10, County 1.31% 03-0099 Spring Lake, V. 0.84% 01-0347 Wetaskiwin, City Of 1.54% 01-0291 Spruce Grove, City Of 1.06% 06-0349 Wheatland County 0.40% 01-0292 St. Albert, City Of 1.30% 04-0371 Whispering Hills, S.V. Of 0.43% 03-0295 Standard, Village Of 1.27% 02-0350 Whitecourt, Town Of 0.98% 02-0297 Stavely, Town Of 0.55% 06-0353 Willow Creek #26, M.D. 0.50%		25-0419	Siksika Nation	1.15%	03-0339	Warner, Village Of	1.30%
04-0369 South Baptiste, S.V. Of 0.99% 06-0346 Westlock County 1.55% 04-0288 Southview, S.V. Of 3.48% 02-0345 Westlock, Town Of 1.30% 08-0142 Special Areas 0.46% 06-0348 Wetaskiwin #10, County 1.31% 03-0099 Spring Lake, V. 0.84% 01-0347 Wetaskiwin, City Of 1.54% 01-0291 Spruce Grove, City Of 1.06% 06-0349 Wheatland County 0.40% 01-0292 St. Albert, City Of 1.30% 04-0371 Whispering Hills, S.V. Of 0.43% 03-0295 Standard, Village Of 1.27% 02-0350 Whitecourt, Town Of 0.98% 02-0297 Stavely, Town Of 0.55% 06-0353 Willow Creek #26, M.D. 0.50%		04-0282	Silver Beach, S.V. Of	0.56%	04-0370	West Baptiste, S.V. Of	
04-0288 Southview, S.V. Of 3.48% 02-0345 Westlock, Town Of 1.30% 08-0142 Special Areas 0.46% 06-0348 Wetaskiwin #10, County 1.31% 03-0099 Spring Lake, V. 0.84% 01-0347 Wetaskiwin, City Of 1.54% 01-0291 Spruce Grove, City Of 1.06% 06-0349 Wheatland County 0.40% 01-0292 St. Albert, City Of 1.30% 04-0371 Whispering Hills, S.V. Of 0.43% 03-0295 Standard, Village Of 1.27% 02-0350 Whitecourt, Town Of 0.98% 02-0297 Stavely, Town Of 0.55% 06-0353 Willow Creek #26, M.D. 0.50%			Silver Sands, S.V. Of	2.75%	04-0344	West Cove, S.V. Of	1.06%
08-0142 Special Areas 0.46% 06-0348 Wetaskiwin #10, County 1.31% 03-0099 Spring Lake, V. 0.84% 01-0347 Wetaskiwin, City Of 1.54% 01-0291 Spruce Grove, City Of 1.06% 06-0349 Wheatland County 0.40% 01-0292 St. Albert, City Of 1.30% 04-0371 Whispering Hills, S.V. Of 0.43% 03-0295 Standard, Village Of 1.27% 02-0350 Whitecourt, Town Of 0.98% 02-0297 Stavely, Town Of 0.55% 06-0353 Willow Creek #26, M.D. 0.50%		04-0369	South Baptiste, S.V. Of	0.99%	06-0346	Westlock County	1.55%
03-0099 Spring Lake, V. 0.84% 01-0347 Wetaskiwin, City Of 1.54% 01-0291 Spruce Grove, City Of 1.06% 06-0349 Wheatland County 0.40% 01-0292 St. Albert, City Of 1.30% 04-0371 Whispering Hills, S.V. Of 0.43% 03-0295 Standard, Village Of 1.27% 02-0350 Whitecourt, Town Of 0.98% 02-0297 Stavely, Town Of 0.55% 06-0353 Willow Creek #26, M.D. 0.50%		04-0288	Southview, S.V. Of	3.48%	02-0345	Westlock, Town Of	1.30%
01-0291 Spruce Grove, City Of 1.06% 06-0349 Wheatland County 0.40% 01-0292 St. Albert, City Of 1.30% 04-0371 Whispering Hills, S.V. Of 0.43% 03-0295 Standard, Village Of 1.27% 02-0350 Whitecourt, Town Of 0.98% 02-0297 Stavely, Town Of 0.55% 06-0353 Willow Creek #26, M.D. 0.50%		08-0142	Special Areas	0.46%	06-0348	Wetaskiwin #10, County	1.31%
01-0292 St. Albert, City Of 1.30% 04-0371 Whispering Hills, S.V. Of 0.43% 03-0295 Standard, Village Of 1.27% 02-0350 Whitecourt, Town Of 0.98% 02-0297 Stavely, Town Of 0.55% 06-0353 Willow Creek #26, M.D. 0.50%		03-0099		0.84%	01-0347	Wetaskiwin, City Of	1.54%
03-0295 Standard, Village Of 1.27% 02-0350 Whitecourt, Town Of 0.98% 02-0297 Stavely, Town Of 0.55% 06-0353 Willow Creek #26, M.D. 0.50%		01-0291	Spruce Grove, City Of	1.06%	06-0349	Wheatland County	
02-0297 Stavely, Town Of 0.55% 06-0353 Willow Creek #26, M.D. 0.50%			St. Albert, City Of		04-0371	Whispering Hills, S.V. Of	
		03-0295	_		02-0350	Whitecourt, Town Of	0.98%
06 0200 Stattler #6 County of 0.57% 00 0508 Wood Buffalo Muni Of (0.15%)			2.0				0.50%
		06-0299	Stettler #6, County of	0.57%	09-0508	Wood Buffalo, Muni Of	(0.15%)
03-0300 Stirling, Village Of 0.98% 06-0480 Woodlands County 0.73%						•	
25-0451 Stoney (Bearspaw) Band 0.68% 06-0482 Yellowhead County 0.34%			• • •			•	
02-0301 Stony Plain, Town Of 0.90% 04-0354 Yellowstone, S.V. Of 3.19%			•		04-0354	Yellowstone, S.V. Of	3.19%
09-0302 Strathcona County 0.72%			•				
02-0303 Strathmore, Town Of 0.88%							
03-0304 Strome, Village Of 0.32%		03-0304	Strome, Village Of	0.32%			



MUNICIPAL FRANCHISE FEE RIDERS

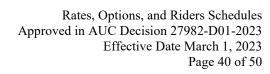
Availability: Effective for all consumption, estimated or actual, on and after the first of the month following Commission approval, the following franchise fee riders apply to each rate class.

Price Adjustment:

A percentage surcharge per the table below will be added to the total distribution tariff, including both the transmission and distribution charges, and excluding any Riders, calculated for every Point of Service within each Municipality and will be billed to the applicable Retailer.

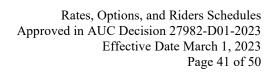
FortisAlberta will pay to each Municipality each month, in accordance with the franchise agreements between FortisAlberta and the Municipalities or an agreement with a non-municipality, the franchise fee revenue collected from the Retailers.

Muni Code	Municipality	Rider	Effective	Muni	Municipality	Rider	Effective
03-0002	Acme	3%	2013/07/01	02-0040	Bowden	15%	2017/01/01
01-0003	Airdrie	20%	2021/04/01	03-0041	Boyle	20%	2021/01/01
03-0005	Alix	8.50%	2019/01/01	03-0042	Breton	20%	2015/01/01
03-0004	Alberta Beach	8%	2021/01/01	01-0043	Brooks	14%	2021/01/01
03-0007	Amisk	0%	2014/01/01	02-0044	Bruderheim	2%	2022/01/01
02-0011	Athabasca	16%	2023/01/01	02-0047	Calmar	20%	2013/07/01
04-0009	Argentia Beach	0%	2017/01/01	01-0048	Camrose	15%	2022/04/01
03-0010	Arrowwood	12%	2015/07/01	02-0050	Canmore	12%	2021/01/01
02-0387	Banff	6%	2020/01/01	03-0054	Carmangay	15%	2021/01/01
07-0164	Banff Park	4%	2019/10/01	03-0055	Caroline	12%	2021/01/01
03-0363	Barnwell	5%	2013/07/01	02-0056	Carstairs	10%	2015/01/01
03-0013	Barons	5%	2015/04/01	03-0061	Champion	15%	2015/04/01
02-0014	Barrhead	12%	2016/04/01	03-0062	Chauvin	11%	2016/01/01
02-0016	Bashaw	2%	2021/01/01	01-0356	Chestermere	11.50%	2014/01/01
02-0017	Bassano	14.40%	2019/01/01	03-0064	Chipman	0%	2016/01/01
03-0018	Bawlf	6%	2016/01/01	02-0065	Claresholm	5%	2022/04/01
01-0019	Beaumont	17.25%	2020/01/01	03-0066	Clive	11%	2023/01/01
03-0022	Beiseker	3.50%	2019/01/01	03-0068	Clyde	15%	2017/01/01
02-0024	Bentley	10%	2019/01/01	02-0069	Coaldale	13%	2022/01/01
04-0026	Betula Beach	0%	2017/01/01	02-0360	Coalhurst	7.5%	2023/01/01
03-0029	Bittern Lake	7%	2016/01/01	02-0070	Cochrane	17%	2020/01/01
02-0031	Blackfalds	20%	2013/10/01	03-0076	Coutts	3%	2017/01/01
02-0034	Bon Accord	19%	2022/01/01	03-0077	Cowley	5%	2016/01/01
02-0039	Bow Island	8.50%	2018/01/01	03-0078	Cremona	10%	2016/01/01
				02-0079	Crossfield	17%	2023/01/01





Muni Code	Municipality	Rider	Effective	Muni	Municipality	Rider	Effective
09-0361	Crowsnest Pass	16%	2016/01/01	02-0188	Killam	9%	2021/01/01
04-0080	Crystal Springs	0%	2016/01/01	01-0194	Lacombe	17.13%	2022/01/01
03-0081	Czar	5%	2013/10/01	04-0196	Lakeview	2%	2016/01/01
02-0082	Daysland	7%	2018/01/01	02-0197	Lamont	7.50%	2020/01/01
02-0086	Devon	15%	2023/01/01	04-0378	Larkspur	3%	2020/04/01
02-7662	Diamond Valley	10%	2023/01/01	01-0200	Leduc	16%	2014/01/01
02-0088	Didsbury	17%	2016/01/01	02-0202	Legal	15%	2021/01/01
02-0091	Drayton Valley	10%	2016/01/01	03-0207	Lomond	15%	2017/01/01
03-0093	Duchess	15%	2018/01/01	03-0208	Longview	17%	2017/01/01
02-0095	Eckville	10%	2015/01/01	03-0209	Lougheed	5%	2016/01/01
03-0096	Edberg	13%	2021/01/01	02-0211	Magrath	15%	2023/01/01
03-0097	Edgerton	15%	2022/01/01	04-0210	Ma-Me-O Beach	0%	2016/01/01
02-0100	Edson	4.91%	2023/01/01	02-0215	Mayerthorpe	11%	2022/01/01
03-0109	Ferintosh	11%	2016/01/01	04-0359	Mewatha Beach	2%	2016/10/01
03-0112	Foremost	7%	2016/01/01	02-0218	Milk River	12%	2017/01/01
02-0115	Fort Macleod	15%	2018/10/01	02-0219	Millet	16%	2019/01/01
01-0117	Fort Saskatchewan	0%	2013/10/01	03-0220	Milo	20%	2017/01/01
02-0124	Gibbons	10%	2013/01/01	02-0224	Morinville	20%	2013/07/01
03-0128	Glenwood	5%	2022/04/01	04-0230	Nakamun Park	0%	2013/10/01
04-0129	Golden Days	0%	2017/01/01	02-0232	Nanton	9%	2019/01/01
02-0135	Granum	5.50%	2013/07/01	02-0236	Nobleford	5%	2023/01/01
04-0134	Grandview	0%	2016/01/01	03-0233	New Norway	6%	2009/01/01
04-0138	Gull Lake	0%	2016/01/01	04-0237	Norglenwold	5%	2015/01/01
04-0358	Half Moon Bay	0%	2021/01/01	04-0385	Norris Beach	0%	2016/01/01
02-0143	Hardisty	9.50%	2021/01/01	02-0238	Okotoks	20%	2021/01/01
03-0144	Hay Lakes	9%	2021/01/01	02-0239	Olds	15%	2019/01/01
02-0148	High River	20%	2015/07/01	02-0240	Onoway	10%	2022/01/01
03-0149	Hill Spring	5%	2014/01/01	04-0374	Parkland Beach	0%	2015/01/01
02-0151	Hinton	11.73%	2022/01/01	02-0248	Penhold	19%	2014/01/01
03-0152	Holden	4%	2016/01/01	02-0249	Picture Butte	11%	2022/01/01
03-0153	Hughenden	5%	2016/01/01	02-0250	Pincher Creek	13%	2017/01/01
03-0154	Hussar	12.50%	2017/01/01	04-0253	Point Alison	0%	2017/01/23
	Innisfail	17%	2023/03/01		Poplar Bay	0%	2016/01/01
03-0182	Irma	20%	2015/01/01	02-0257	Provost	20%	2015/01/01
02-0183	Irricana	0%	2013/10/01	02-0261	Raymond	16%	2022/01/01
04-0185	Island Lake	0%	2016/01/01	02-0265	Redwater	8%	2022/04/01
04-0186	Itaska Beach	0%	2017/10/01	02-0266	Rimbey	20%	2022/01/01
04-0379	Jarvis Bay	0%	2015/10/08	02-0268	•	15.3%	
04-0187	Kapasiwin	0%	2018/04/01	03-0270	Rockyford	5%	2015/04/01





Muni Code Municipality	Rider	Effective	Muni Code	Municipality	Rider	Effective
03-0272 Rosemary	15.50%	2023/01/01	02-0311	Taber	18%	2020/07/01
04-0273 Ross Haven	0%	2016/01/01	02-0315	Thorsby	20%	2014/01/01
03-0276 Ryley	3%	2016/01/01	02-0318	Tofield	5%	2015/01/01
04-0279 Seba Beach	4%	2014/01/01	04-0324	Val Quentin	0%	2016/01/01
02-0280 Sedgewick	10%	2023/01/01	02-0326	Vauxhall	8%	2022/01/01
04-0283 Silver Sands	3%	2018/01/01	02-0331	Viking	8%	2013/01/01
04-0369 South Baptisto	e 0%	2005/05/01	02-0333	Vulcan	20%	2013/10/01
04-0288 South View	3%	2019/01/01	03-0364	Wabamun	10%	2017/01/01
01-0291 Spruce Grove	e 20%	2016/01/01	02-0335	Wainwright	11%	2020/04/01
01-0292 St. Albert	15%	2023/01/01	07-0159	Waterton Park	8%	2018/10/01
03-0295 Standard	0%	2015/01/01	03-0338	Warburg	10%	2015/01/01
02-0297 Stavely	6%	2021/01/01	03-0339	Warner	5%	2021/01/01
03-0300 Stirling	12%	2019/01/01	04-0344	West Cove	0%	2018/01/01
02-0301 Stony Plain	20%	2013/01/01	02-0345	Westlock	14.75%	2022/01/01
09-0302 Strathcona Co	ounty 0%	TBD	01-0347	Wetaskiwin	17.0%	2023/01/01
02-0303 Strathmore	20%	2020/07/01	04-0371	Whispering Hills	5%	2016/10/01
03-0304 Strome	9%	2022/01/01	02-0350	Whitecourt	3.91%	2023/01/01
02-0307 Sundre	10%	2020/01/01	04-0354	Yellowstone	3%	2016/01/01
04-0386 Sunrise Beac	h 0%	2018/01/01				
04-0308 Sunset Point	10%	2017/01/01				
02-0310 Sylvan Lake	18%	2023/01/01				



BASE TRANSMISSION ADJUSTMENT RIDER

Availability: For all Points of Service from January 1, 2023 to December 31, 2023, the following rider, by rate class, applies as a percentage (%) of the Customer's base Transmission Charges:

Rate Class Description	Rate Code	Percentage Charge/(Credit)
Residential	11	1.61%
Farm & Grain Drying	21, 22, and 23	1.86%
Irrigation	26	-13.01%
Street Lighting	31, 33, and 38	-35.01%
Small General	41	-0.14%
Oil and Gas Service	44 and 45	-4.35%
General Service and Electric Vehicle Fast Charging Service	61 and 62	-7.22%
Large General Service	63	-0.67%
Transmission Connected Service	65	-\$0.577 /day



Effective Date: January 1, 2023

Page 43 of 50



QUARTERLY TRANSMISSION ADJUSTMENT RIDER

Availability: For all Points of Service, energy delivered, estimated or actual from January 1, 2023 to December 31, 2023, the following rider applies to the Distribution Tariff by rate class:

Rate Class Rate		Quarterly Transmission Adjustment Rider (QTAR) Rate / (Credit)					
Description	Code	Q1 Jan 1, 2023	Q2 Apr 1, 2023	Q3 Jul 1, 2023	Q4 Oct 1, 2023		
Residential	11	\$0.011206 /kWh					
Farm & Grain Drying	21, 22 & 23	\$0.009454 /kWh					
Irrigation	26	\$0.000000 /kWh					
Street Lighting	31, 33, & 38	\$0.009373 /kWh					
Small General Service	41	\$0.011980 /kWh					
Oil & Gas Service	44 & 45	\$0.010218 /kWh					
General Service	61	\$0.012137 /kWh					
Large General Service	63	\$0.012426 /kWh					

Page 44 of 50

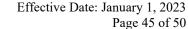




BALANCING POOL ALLOCATION RIDER

Availability: To collect from or refund to Fortis Alberta Customers, an amount transferred to the AESO and its customers from the Balancing Pool under Section 82 of the *Electric* Utilities Act.

Rate Class Description	Rate Code	Charge/ (Credit)
Residential	11	\$0.002272/kWh
Farm & Grain Drying	21, 22, and 23	\$0.002292/kWh
Irrigation	26	\$0.002337/kWh
Street Lighting & Yard Lighting	31, 33, and 38	\$0.000025/Watt-day
Small General Service	41	\$0.002293/kWh
Oil & Gas Service	44, and 45	\$0.002323/kWh
General Service and Electric Vehicle Fast Charging Service	61 and 62	\$0.002346/kWh
Large General Service	63	\$0.002278/kWh
Transmission Connected Service	65	ISO tariff Rider F flowed through to Customer





REA WIRE OWNER - INTEGRATED SYSTEM CHARGES

Availability: Integrated System Charges are applicable to each specific REA wire owner who, along with FortisAlberta, own and operate the integrated electric distribution system(s) in the Overlapping Service Area(s); and to farm customers who own their entire electric service extension (T-Rurals).

Application: The **Transmission System Access Service Charge** is applied and billed monthly to each REA wire owner and T-Rural customers, as allocated by FortisAlberta and approved by the Commission. This charge represents each REA wire owner's proportionate share of the annual forecast ISO tariff transmission costs.

The **Distribution Service Charge** is applied and billed monthly to each REA wire owner and T-Rural customers, as allocated by FortisAlberta and approved by the Commission.

Rural Electrification Association (REA)	Transmission System Access Service Charge \$ / year *	Distribution Service Charge \$ / year **
Armena REA Ltd.	\$478,210	\$10,567
Battle River Power Coop	\$6,043,830	\$119,139
Drayton Valley REA Ltd.	\$432,555	\$10,663
Duffield REA Ltd.	\$330,153	\$8,555
EQUS REA Ltd.	\$10,504,585	\$173,405
Ermineskin REA Ltd.	\$87,539	\$2,535
Lindale REA Ltd.	\$285,110	\$7,365
Mayerthorpe & District REA Ltd.	\$861,969	\$19,483
Montana REA Ltd.	\$30,534	\$828
Niton REA Ltd.	\$199,007	\$4,661
North Parkland Power REA Ltd.	\$1,505,397	\$39,901
Peigan Indian REA Ltd.	\$131,495	\$5,085
Rocky REA Ltd.	\$2,094,346	\$51,762
Stony Plain REA Ltd.	\$289,819	\$6,148
T-Rurals	\$5,041	\$60
Tomahawk REA Ltd.	\$348,479	\$10,086
West Liberty REA Ltd.	\$361,716	\$7,113
West Wetaskiwin REA Ltd.	\$550,852	\$13,468
Wild Rose REA Ltd.	\$1,607,952	\$36,980

^{*} Monthly detailed breakdown by ISO tariff components provided as per Commission approval.

^{**} Annual charge to be divided by 12 months and billed monthly.



Effective Date: January 1, 2023 Page 46 of 50

BASE TRANSMISSION ADJUSTMENT RIDER FOR REAS

Availability: The Base Transmission Adjustment Rider (TAR) is related to amounts allocated to each REA and T-Rural customers in FortisAlberta's Annual Transmission Access Charge Deferral Account True-up Application. This rider charge is calculated on an annual basis and is billed monthly over a period of 12 months to each REA wire owner and T-Rural customers.

Rural Electrification Association (REA)	Base Transmission Adjustment Rider \$ / Annual
Armena REA Ltd.	\$23,151
Battle River Power Coop	\$292,595
Drayton Valley REA Ltd.	\$20,941
Duffield REA Ltd.	\$15,983
EQUS REA Ltd.	\$508,549
Ermineskin REA Ltd.	\$4,238
Lindale REA Ltd.	\$13,803
Mayerthorpe & District REA Ltd.	\$41,730
Montana REA Ltd.	\$1,478
Niton REA Ltd.	\$9,634
North Parkland Power REA Ltd.	\$72,879
Peigan Indian REA Ltd.	\$6,366
Rocky REA Ltd.	\$101,392
Stony Plain REA Ltd.	\$14,031
T-Rurals	\$244
Tomahawk REA Ltd.	\$16,871
West Liberty REA Ltd.	\$17,511
West Wetaskiwin REA Ltd.	\$26,668
Wild Rose REA Ltd.	\$77,844



Effective Date: January 1, 2023

Page 47 of 50

QUARTERLY TRANSMISSION ADJUSTMENT RIDER FOR REAS

FORTIS ALBERTA

Availability: The Quarterly Transmission Adjustment Rider (QTAR) is related to amounts allocated to each REA and T-Rural customers in FortisAlberta's Quarterly AESO DTS Deferral Account Rider Applications. This rider charge is calculated on a quarterly basis and is billed monthly over a period of 3 months to each REA wire owner and T-Rural customers.

Rural Electrification Association	Quarterly Transmission Adjustment Rider (QTAR) Rate / (Credit)				
(REA)	Q1	Q2	Q3	Q4	
	Jan 1, 2023	Apr 1, 2023	July 1, 2023	Oct 1, 2023	
Armena REA Ltd.	\$29,135				
Battle River Power Coop	\$389,544				
Drayton Valley REA Ltd.	\$25,410				
Duffield REA Ltd.	\$20,331				
EQUS REA Ltd.	\$722,859				
Ermineskin REA Ltd.	\$5,777				
Lindale REA Ltd.	\$16,793				
Mayerthorpe & District REA Ltd.	\$51,393				
Montana REA Ltd.	\$1,965				
Niton REA Ltd.	\$11,139				
North Parkland Power REA Ltd.	\$96,038				
Peigan Indian REA Ltd.	\$8,112				
Rocky REA Ltd.	\$128,308				
Stony Plain REA Ltd.	\$17,819				
T-Rurals	\$329				
Tomahawk REA Ltd.	\$20,730				
West Liberty REA Ltd.	\$22,434				
West Wetaskiwin REA Ltd.	\$33,828				
Wild Rose REA Ltd.	\$96,207				

The QTAR for the quarters will be determined and posted in accordance with the quarterly adjustment mechanism as approved by the Commission and is effective on the date indicated above.



Page 48 of 50

BALANCING POOL ALLOCATION RIDER FOR REAS

Availability: To collect from or refund to each REA and T-Rural customers, an amount transferred to the AESO and its customers from the Balancing Pool under Section 82 of the *Electric Utilities Act*. The Balancing Pool Allocation Rider Charges are flowed through from the approved ISO tariff and allocated to the REA wire owners and the T-Rural customers by FortisAlberta. This rider charge is calculated on an annual basis and is billed monthly over a period of 12 months to each REA wire owner and T-Rural customers.

Rural Electrification Association (REA)	Balancing Pool Allocation Rider \$ / Annual Charge or (Credit)
Armena REA Ltd.	\$23,398
Battle River Power Coop	\$304,131
Drayton Valley REA Ltd.	\$20,782
Duffield REA Ltd.	\$16,425
EQUS REA Ltd.	\$532,906
Ermineskin REA Ltd.	\$4,405
Lindale REA Ltd.	\$13,790
Mayerthorpe & District REA Ltd.	\$42,469
Montana REA Ltd.	\$1,500
Niton REA Ltd.	\$9,524
North Parkland Power REA Ltd.	\$75,354
Peigan Indian REA Ltd.	\$6,529
Rocky REA Ltd.	\$103,614
Stony Plain REA Ltd.	\$14,627
T-Rurals	\$263
Tomahawk REA Ltd.	\$16,853
West Liberty REA Ltd.	\$17,485
West Wetaskiwin REA Ltd.	\$27,097
Wild Rose REA Ltd.	\$77,838